RESEARCH ARTICLE SUMMARY

PSYCHIATRIC GENOMICS

Analysis of shared heritability in common disorders of the brain

The Brainstorm Consortium[†]

INTRODUCTION: Brain disorders may exhibit shared symptoms and substantial epidemiological comorbidity, inciting debate about their etiologic overlap. However, detailed study of phenotypes with different ages of onset, severity, and presentation poses a considerable challenge. Recently developed heritability methods allow us to accurately measure correlation of genome-wide common variant risk between two phenotypes from pools of different individuals and assess how connected they, or at least their genetic risks, are on the genomic level. We used genome-wide association data for 265,218 patients and 784,643 control participants, as well as 17 phenotypes from a total of 1,191,588 individuals, to quantify the degree of overlap for genetic risk factors of 25 common brain disorders.

RATIONALE: Over the past century, the classification of brain disorders has evolved to reflect the medical and scientific communities' assessments of the presumed root causes of clinical phenomena such as behavioral change, loss of motor function, or alterations of consciousness. Directly observable phenomena (such as the presence of emboli, protein tangles, or unusual electrical activity patterns) generally define and separate neurological disorders from

psychiatric disorders. Understanding the genetic underpinnings and categorical distinctions for brain disorders and related phenotypes may inform the search for their biological mechanisms.

RESULTS: Common variant risk for psychiatric disorders was shown to correlate significantly, especially among attention deficit hyperactivity disorder (ADHD), bipolar disorder, major depressive disorder (MDD), and schizophrenia. By contrast, neurological disorders appear more distinct from one another and from the psychiatric disorders, except for migraine, which was significantly correlated to ADHD, MDD, and Tourette syndrome. We demonstrate that, in the general population, the personality trait neuroticism is significantly correlated with almost every psychiatric disorder and migraine. We also identify significant genetic sharing between disorders and early life cognitive measures (e.g., years of education and college attainment) in the general population, demonstrating positive correlation with several psychiatric disorders (e.g., anorexia nervosa and bipolar disorder) and negative correlation with several neurological phenotypes (e.g., Alzheimer's disease and ischemic stroke), even though the latter are considered to result from specific processes that occur later in life. Extensive simulations were also performed to inform how statistical power, diagnostic misclassification, and phenotypic heterogeneity influence genetic correlations.

CONCLUSION: The high degree of genetic correlation among many of the psychiatric disorders adds further evidence that their current clinical boundaries do not reflect distinct underlying pathogenic processes, at least on the genetic level. This suggests a deeply intercon-

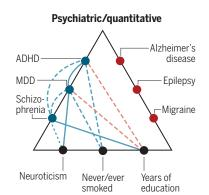
ON OUR WEBSITE

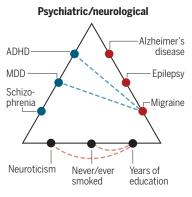
Read the full article at http://dx.doi. org/10.1126/ science.aap8757 nected nature for psychiatric disorders, in contrast to neurological disorders, and underscores the need to refine psychiatric diagnostics. Genetically informed analyses may provide im-

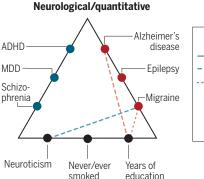
portant "scaffolding" to support such restructuring of psychiatric nosology, which likely requires incorporating many levels of information. By contrast, we find limited evidence for widespread common genetic risk sharing among neurological disorders or across neurological and psychiatric disorders. We show that both psychiatric and neurological disorders have robust correlations with cognitive and personality measures. Further study is needed to evaluate whether overlapping genetic contributions to psychiatric pathology may influence treatment choices. Ultimately, such developments may pave the way toward reduced heterogeneity and improved diagnosis and treatment of psychiatric disorders.


The list of author affiliations is available in the full article online. †Corresponding authors: Verneri Anttila (verneri.anttila@gmail. com); Aiden Corvin (acorvin@tcd.ie); Benjamin M. Neale (bneale@broadinstitute.org)

Cite this article as The Brainstorm Consortium, Science 360, eaap8757 (2018). DOI: 10.1126/science.aap8757









Subsection of genetic risk correlations among brain disorders and quantitative phenotypes. Heritability analysis of brain disorders points to pervasive sharing of genetic risk among psychiatric disorders. These correlations are largely absent among neurological disorders but are present for both groups in relation to neurocognitive quantitative phenotypes. Only significant correlations shown. Line color and solidity indicate direction and magnitude of correlation, respectively.

RESEARCH ARTICLE

PSYCHIATRIC GENOMICS

Analysis of shared heritability in common disorders of the brain

The Brainstorm Consortium*+

Disorders of the brain can exhibit considerable epidemiological comorbidity and often share symptoms, provoking debate about their etiologic overlap. We quantified the genetic sharing of 25 brain disorders from genome-wide association studies of 265,218 patients and 784,643 control participants and assessed their relationship to 17 phenotypes from 1,191,588 individuals. Psychiatric disorders share common variant risk, whereas neurological disorders appear more distinct from one another and from the psychiatric disorders. We also identified significant sharing between disorders and a number of brain phenotypes, including cognitive measures. Further, we conducted simulations to explore how statistical power, diagnostic misclassification, and phenotypic heterogeneity affect genetic correlations. These results highlight the importance of common genetic variation as a risk factor for brain disorders and the value of heritability-based methods in understanding their etiology.

he classification of brain disorders has evolved over the past century, reflecting the medical and scientific communities' assessments of the presumed root causes of clinical phenomena such as behavioral change, loss of motor function, spontaneous movements, or alterations of consciousness. Directly observable phenomena (such as the presence of emboli, protein tangles, or unusual electrical activity patterns) generally define and separate neurological disorders from psychiatric disorders (1). Understanding the genetic underpinnings and categorical distinctions between brain disorders may be helpful in informing the search for the biological pathways underlying their pathophysiology (2, 3).

Studies of twins and families have indicated that, in general, brain disorders (excepting those caused by trauma, infection, or cancer) show substantial heritability (4). Epidemiological and twin studies have explored patterns of phenotypic overlaps (5-7), and comorbidity has been reported for many pairs of disorders, including bipolar disorder and migraine (8), stroke and major depressive disorder (MDD) (9), epilepsy and autism spectrum disorder (ASD), and epilepsy and attention deficit hyperactivity disorder (ADHD) (10, 11). Furthermore, direct etiological links may also exist—e.g., mutations in the same ion channel genes confer pleiotropic risk for multiple distinct brain phenotypes (12-14). Genome-wide association studies (GWASs) have demonstrated that individual common risk variants can overlap across traditional diagnostic boundaries (15, 16) and that disorders such as schizophrenia, MDD, and bipolar disorder can have genetic correlations (17).

GWASs have also demonstrated that common genetic variation contributes to the heritability of brain disorders. Generally, this occurs via the combination of many common variants-examples include Alzheimer's disease (18), bipolar disorder (19), migraine (20), Parkinson's disease (21), and schizophrenia (22)-each with a small individual effect. In addition to locus discovery, the degree of distinctiveness (23) across neurological and psychiatric phenotypes can be evaluated with the introduction of novel heritability-based methods (24) and sufficiently large sample sizes for robust heritability analysis. These analyses can shed light on the nature of these diagnostic boundaries and explore the extent of shared common variant genetic influences.

Study design

The Brainstorm Consortium, a collaboration among GWAS meta-analysis consortia for 25 disorders (Table 1), was assembled to perform a comprehensive heritability and correlation analysis of brain disorders. We included meta-analyses of any common brain disorders for which we could identify a GWAS meta-analysis consortium of sufficient size for heritability analysis. The total study sample consists of 265,218 cases of different brain disorders and 784,643 controls (Table 1) and includes at least one representative of most ICD-10 (10th revision of the International Statistical Classification of Diseases and Related Health Problems) blocks covering mental and behavioral disorders and diseases of the central nervous system (CNS). Also included are 1,191,588 samples for 13 behavioral-cognitive phenotypes (n = 744,486 individuals) traditionally viewed as brain-related, as well as 4 additional phenotypes (n = 447.102 individuals) selected to represent known, well-delineated etiological processes {immune disorders (Crohn's disease), vascular disease (coronary artery disease), and anthropomorphic measures [height and body mass index (BMI)]} (Table 2)

GWAS summary statistics for the 42 disorders and phenotypes were centralized and underwent uniform quality control and processing (25). To avoid potential bias arising from ancestry differences, we used European-only meta-analyses for each disorder and generated new meta-analyses for those datasets where the original sample sets had diverse ancestries. Clinically relevant subtypes from three disorders (epilepsy, migraine, and ischemic stroke) were also included; in these cases, the subtype datasets are parts of the top-level dataset (Table 1).

We have developed a heritability estimation method, linkage disequilibrium score (LDSC) regression (24), which was used to calculate heritability estimates and correlations, as well as to estimate their statistical significance from block jackknife-based standard errors. More formally, we estimate the common variant heritability (h^2g) of each disorder, defined as the proportion of phenotypic variance in the population that could theoretically be explained by an optimal linear predictor formed using the additive effects of all common (minor allele frequency >5%) autosomal single-nucleotide polymorphisms (SNPs). The genetic correlation for a pair of phenotypes is then defined as the correlation between their optimal genetic predictors. Heritability for binary disorders and phenotypes was transformed to the liability scale. We further performed a weighted least-squares regression analysis to evaluate whether differences relating to study makeup (such as sample size) were correlated with the magnitude of the correlation estimates. Finally, we performed a heritability partitioning analysis (25) by means of stratified LD score regression to examine whether the observed heritability for the disorders or phenotypes was enriched into any of the tissue-specific regulatory regions or functional category partitions of the genome, using 10 top-level tissue-type and 53 functional partitions from Finucane et al. (26). Simulated phenotype data was then generated under different scenarios by permuting 120,267 genotyped individuals from the UK Biobank (25) to evaluate statistical power and aid in interpreting the results (25).

Heritability estimates and their error sources

We observed a similar range of heritability estimates among the disorders and the behavioral-cognitive phenotypes (fig. S1, A and B, and table S1 and S2), roughly in line with previously reported estimates from smaller datasets (table S3). Three ischemic stroke subtypes (cardioembolic, large-vessel disease, and small-vessel disease) as well as the "agreeableness" personality measure from the NEO Five-Factor Inventory (27) had insufficient evidence of additive heritability for robust analysis and thus were excluded from further examination (25). The only observed correlation between heritability estimates and factors relating to study makeup (table S4 and fig. S1,

^{*}All authors with their affiliations are listed at the end of this paper. †Collaborators and affiliations are listed in the supplementary materials.

Table 1. Brain disorder phenotypes used in the Brainstorm project.

Indented phenotypes are part of a larger whole (e.g., the epilepsy study contains the samples from both focal epilepsy and generalized epilepsy). "Anxiety disorders" refers to a meta-analysis of five subtypes (generalized anxiety disorder, panic disorder, social phobia, agoraphobia, and specific phobias). References are listed in table S1 and data availability in table S13. PGC-ADD2, Psychiatric Genomics Consortium (PGC) Attention Deficit Disorder Working Group; PGC-ED, PGC Eating Disorder Working Group; ANGST, Anxiety Neuro Genetics STudy; PGC-AUT, PGC Autism Spectrum Disorder Working Group; PGC-BIP2, PGC Bipolar Disorder Working Group;

PGC-MDD2, PGC Major Depressive Disorder Working Group; PGC-OCDTS, PGC Obsessive Compulsive Disorder and Tourette Syndrome Working Group; PGC-PTSD, PGC Posttraumatic Stress Disorder Working Group; PGC-SCZ2, PGC Schizophrenia Working Group; IGAP, International Genomics of Alzheimer's Project; ILAE, International League Against Epilepsy Consortium on Complex Epilepsies; ISGC, International Stroke Genetics Consortium; METASTROKE, a consortium of the ISGC; IHGC, International; Headache Genetics Consortium; IMSGC, International Multiple Sclerosis Genetics Consortium; IPDGC, International Parkinson's Disease Genomics Consortium. " indicates same as above.

Psychiatric disorders				Neurological disorders			
Disorder	Source	Cases	Controls	Disorder	Source	Cases	Controls
Attention deficit hyperactivity disorder	PGC-ADD2	12,645	84,435	Alzheimer's disease	IGAP	17,008	37,154
Anorexia nervosa	PGC-ED	3495	10,982	Epilepsy	ILAE	7779	20,439
Anxiety disorders	ANGST	5761	11,765	Focal epilepsy	"	4601*	17,985*
Autism spectrum disorder	PGC-AUT	6197	7377	Generalized epilepsy	"	2525*	16,244*
Bipolar disorder	PGC-BIP2	20,352	31,358	Intracerebral hemorrhage	ISGC	1545	1481
Major depressive disorder	PGC-MDD2	66,358	153,234	Ischemic stroke	METASTROKE	10,307	19,326
Obsessive-compulsive disorder	PGC-OCDTS	2936	7279	Cardioembolic stroke	"	1859*	17,708*
Posttraumatic stress disorder	PGC-PTSD	2424	7113	Early onset stroke	11	3274*	11,012*
Schizophrenia	PGC-SCZ2	33,640	43,456	Large-vessel disease	11	1817*	17,708*
Tourette syndrome	PGC-OCDTS	4220	8994	Small-vessel disease	"	1349*	17,708*
	•••••		•••••	Migraine	IHGC	59,673	316,078
				Migraine with aura	"	6332*	142,817*
				Migraine without aura	"	8348*	136,758*
	•••••		•••••	Multiple sclerosis	IMSGC	5545	12,153
				Parkinson's disease	IPDGC	5333	12,019
Total psychiatric		158,028	365,993	Total neurologic		107,190	418,650

C to F) was a modest correlation between age of disorder onset and heritability, suggesting that early onset brain disorders tend to be more heritable. Because some of our interpretation of the results depends on lack of observed correlation, we explored the behavior of observed correlation versus power (fig. S2A), standard errors (fig. S2B), and the individual results (fig. S2, C and D) to identify where we can be reasonably robust in claiming lack of correlation.

The common variant heritability estimates for the psychiatric and neurological disorders were generally somewhat lower than previously reported estimates from common variants (table S5). When comparing estimates reported here with those previously reported in studies with smaller sample sizes (28), a similar pattern was observed for the behavioral-cognitive traits, with the exception of "openness," "neuroticism," and "never/ever smoked" (defined as those who have never smoked versus those who have smoked at some point) suggesting that some attenuation in heritability is observed when moving to larger sample sizes. Measures related to cognitive ability, such as childhood cognitive performance [heritability estimate of 0.19 (SE: 0.03)] and years of education [heritability estimate of 0.30 (SE: 0.01)], yielded estimates that were more consistent with previous estimates of the heritability of intelligence (29, 30), suggesting that the cognitive measures may be less prone to phenotypic measurement error and/or have a higher heritability overall than the personality measures.

These heritability estimates should be interpreted somewhat cautiously, as they reflect the phenotype ascertained in each study and will be deflated in the presence of diagnostic heterogeneity, ascertainment errors, or unusual contributions of high-impact rare variants. To evaluate potential sources of these differences, we explored three approaches (25): evaluating the differences in real data, simulation work (table S5), and quantifying the magnitude of effect for potentially implied misclassification (table S6).

In comparison with heritability estimates obtained using twin and family data, the more diverse selection and survival biases in the underlying data may attenuate the heritability estimates and correlations, as may increased within-disorder heterogeneity introduced by the larger metaanalyses. A related explanation for the lower estimates of heritability may be that increasing sample sizes have led to expanded inclusion criteria, meaning that less severely affected cases with a lower overall burden of risk factors (both genetic and environmental) might be included, which in turn would attenuate estimates of heritability. However, the successful identification of genome-wide significant loci suggests that these larger samples are nevertheless very useful for genetic studies, and the simulation results suggest that this has, at most, a limited effect on estimated genetic correlations (fig. S9). Even so, some of the pairs of phenotypes included here lack sufficient power for robust estimation of genetic correlations. Moreover, our analyses examine only the properties of common variant contributions; extending these analyses to include the effects of rare variants may further inform the extent of genetic overlap. For example, epilepsy and ASD show substantial overlap in genetic risk from de novo loss-of-function mutations (31), in contrast to the limited common variant sharing observed in this study. This may suggest that the rare and common variant contributions to genetic overlap may behave differently and that incorporating the two variant classes into a single analysis may provide further insight into brain disorder pathogenesis.

To address the possibility of methodological differences contributing to the differences in the estimates, and although LDSC and GREML have previously been shown to yield similar estimates from the same data (24), we performed our own comparison in Alzheimer's disease data (32) (selected on the basis of data availability). In Alzheimer's disease, the previously published heritability estimate [0.24 (SE: 0.03)] is significantly different

Table 2. Behavioral-cognitive and additional phenotypes used in the study. Indented phenotypes are part of a larger whole (e.g., samples in the college attainment analysis are a subset of those in the analysis for years of education). (d), dichotomous phenotype; (q), quantitative phenotype. References and phenotype definitions are listed in table S2, and data availability in table S13. SSGAC, Social Science Genetic Association Consortium; CTG, Complex Trait Genetics Lab; GPC, Genetics of Personality Consortium; TAG, Tobacco and Genetics Consortium; GIANT, Genetic Investigation of ANthropometric Traits consortium; Cardiogram, CARDIoGRAMplusC4D Consortium;

IIBDGC, International Inflammatory Bowel Disease Genetics Consortium.

Phenotype	Source	Samples
	oral-cognitive phenotypes	
Cognitive		
Years of education (q)	SSGAC	293,723
College attainment (d)	"	120,917
Cognitive performance (q)	"	17,989*
Intelligence (d)	CTG	78,308
Personality measures		
Subjective well-being		298,420
Depressive symptoms	"	161,460
Neuroticism (q)	"	170,911*
Extraversion (q)	CDC	63,030*
Agreeahleness (a)	"	17,375*
Conscientiousness (q)	"	17,375*
	"	
Smoking-related		
Never/ever smoked (d)	TAG	74,035
Cigarettes per day (q)	TAG	38,617*
Ac	dditional phenotypes	
BMI (a)	GIANT	339 224
Height (a)	"	253 288
Coronary artery disease (d)		86,995
Crohn's disease	IIBDGC	20.883
Total		1,124,04

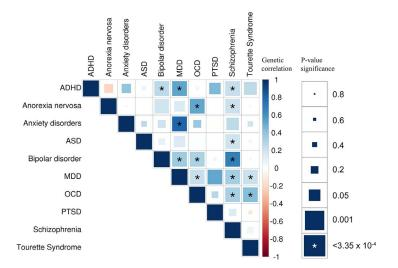


Fig. 1. Genetic correlations across psychiatric phenotypes. The color of each box indicates the magnitude of the correlation, and the size of the box indicates its significance (LDSC), with significant correlations filling each square completely. Asterisks indicate genetic correlations that are significantly different from zero after Bonferroni correction.

from the estimate in the current study [0.13 (SE: 0.02)]. These differences may reflect implicit heterogeneity in a much larger case collection used in the current study (effective sample size 10,494 versus 46,669) and the potential reasons listed above, but they could also be due to methodological variability (most of the previous approximations listed in table S3 are estimated with a different methodology). To evaluate this, we applied the same analytical process used in this paper to the summary statistics of the GERAD (Genetic and Environmental Risk in Alzheimer's Disease) cohort (3941 cases and 7848 controls) from the Alzheimer's disease meta-analysis, where the previous heritability estimate was calculated. There, we obtained a heritability estimate of 0.25 (SE: 0.04), which agrees closely with the published estimate of 0.24 (SE: 0.03), suggesting that the different approximations may reflect differences between datasets rather than methodological variability.

Correlations among brain disorders

We observed widespread sharing across psychiatric disorders (Fig. 1 and fig. S3) by expanding the number of brain disorder pairs studied beyond those previously reported (17), but similar sharing was not observed among neurological disorders. Among the psychiatric disorders, schizophrenia showed significant genetic correlation with most of the psychiatric disorders, whereas MDD was positively (though not necessarily significantly) correlated with every other disorder tested. Further, schizophrenia, bipolar disorder, anxiety disorders, MDD, and ADHD each showed a high degree of correlation to the four others [average genetic correlation $(r_g) = 0.40$] (table S7A). Anorexia nervosa, obsessive-compulsive disorder (OCD), and schizophrenia also demonstrated significant sharing among themselves (Fig. 1), as did Tourette syndrome (TS), OCD, and MDD, as well as ASD and schizophrenia. Posttraumatic stress disorder (PTSD) showed no significant correlation with any of the other psychiatric phenotypes (though some correlation to ADHD and MDD was observed), and both ASD and TS appear to potentially be more distinct from the other psychiatric disorders. The modest power of the ASD, PTSD, and TS meta-analyses, however, limits the strength of this conclusion (fig. S2C).

Neurological disorders showed a more limited extent of genetic correlation than that of the psychiatric disorders (Fig. 2, fig. S4, and table S7A), suggesting greater diagnostic specificity and/or more distinct etiologies. Parkinson's disease, Alzheimer's disease, generalized epilepsy, and multiple sclerosis (MS) showed little to no correlation with other brain disorders. The highest degree of genetic correlation among the neurological disorders was observed for focal epilepsy (average $r_{\rm g}$ = 0.46, excluding the other epilepsy datasets), though none of the correlations were significant, reflecting the relatively modest power of the current focal epilepsy meta-analysis (fig. S2C). However, the modest heritability and the broad pattern of sharing observed for focal epilepsy may be consistent with heterogeneity and

*Sample counts represent overlap with preceding dataset.

potentially even diagnostic misclassification across a range of neurological conditions.

In the cross-category correlation analysis, the observed pattern is consistent with limited sharing across the included neurological and psychiatric disorders (Fig. 3; average $r_{\rm g}$ = 0.03). The only significant cross-category correlations were with migraine, suggesting that this disorder may share some of its genetic architecture with psychiatric disorders: migraine and ADHD ($r_{\rm g}$ = 0.26, P = 8.81×10^{-8}), migraine and TS ($r_g = 0.19, P = 1.80 \times 10^{-8}$) 10^{-5}), and migraine and MDD ($r_{\rm g}$ = 0.32, P = 1.42×10^{-22} for all migraine; $r_{\rm g} = 0.23, P = 5.23 \times 1.42 \times 10^{-22}$ 10^{-5} for migraine without aura; $r_{\rm g}$ = 0.28, P = 1.00 \times 10^{-4} for migraine with aura).

We observed several significant genetic correlations between the behavioral-cognitive or additional phenotypes and brain disorders (Fig. 4 and table S7B). Results for cognitive traits were dichotomous among psychiatric phenotypes (fig. S5A), with ADHD, anxiety disorders, MDD, and TS showing negative correlations to the cognitive measures and anorexia nervosa, ASD, bipolar disorder, and OCD showing positive correlations. Schizophrenia showed more mixed results, with a significantly negative correlation to intelligence but a positive correlation to years of education. Among neurological phenotypes (fig. S5B), the correlations were either negative or null, with Alzheimer's disease, epilepsy, intracerebral hemorrhage (ICH), ischemic stroke, early onset stroke, and migraine showing significantly negative correlations. Correlations between college attainment and years of education with bipolar disorder (24), Alzheimer's disease, and schizophrenia have been previously reported (33).

Among the personality and symptom measures, significant positive correlations were observed between neuroticism and anorexia nervosa, anxiety disorders, migraine, migraine without aura, MDD, OCD, schizophrenia, and TS [fig. S6, A and B; replicating previously reported correlations with MDD and schizophrenia (34)]; between depressive symptoms and ADHD, anxiety disorder. bipolar disorder, MDD, and schizophrenia; and between subjective well-being and anxiety disorder, bipolar disorder, and MDD. For smokingrelated measures, the only significant genetic correlations were between never/ever smoked and MDD ($r_{\rm g} = 0.33, P = 3.10 \times 10^{-11}$) as well as ADHD ($r_g = 0.37$, $P = 3.15 \times 10^{-6}$).

Among the additional phenotypes, the two examples of disorders with well-defined etiologies had different results. Crohn's disease, representing immunological pathophysiology, showed no correlation with any of the study phenotypes, whereas the phenotype representing vascular pathophysiology (coronary artery disease) showed significant correlation to MDD ($r_{\rm g}$ = 0.19, P = 8.71×10^{-5}) as well as the two stroke-related phenotypes ($r_g = 0.69$, $P = 2.47 \times 10^{-6}$ to ischemic stroke and $r_{\rm g} = 0.86, P = 2.26 \times 10^{-5}$ to early onset stroke), suggesting shared genetic effects across these phenotypes. Significant correlations were also observed for BMI, which was positively correlated with ADHD and MDD, and negatively correlated with anorexia nervosa [as previous-

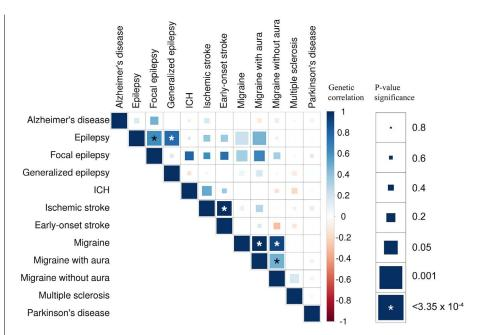


Fig. 2. Genetic correlations across neurological phenotypes. The color of each box indicates the magnitude of the correlation, and the size of the box indicates its significance (LDSC), with significant correlations filling each square completely. Asterisks indicate genetic correlations that are significantly different from zero after Bonferroni correction. Some phenotypes have substantial overlaps (Table 1)—for instance, all cases of generalized epilepsy are also cases of epilepsy. Asterisks indicate significant genetic correlation after multiple testing correction.

ly reported with a different dataset (24)] and schizophrenia.

Our enrichment analysis (fig. S7 and tables S8 to S12) demonstrated significant heritability enrichments between the CNS and generalized epilepsy, MDD, TS, college attainment, intelligence, neuroticism, and the never/ever smoked trait; between depressive symptoms and adrenal/ pancreatic cells and tissues; as well as between hematopoietic cells (including immune system cells) and MS (fig. S7, A and B, and tables S8 and S9). We replicated the reported (CNS) enrichment for schizophrenia, bipolar disorder, and years of education (tables S8 and S9) and observed the reported enrichments for BMI (CNS), years of education (CNS), height (connective tissues and bone, cardiovascular system, and other), and Crohn's disease (hematopoietic cells) from the same datasets (fig. S7, C and D) (26). The psychiatric disorders with large numbers of identified GWAS loci (bipolar disorder, MDD, and schizophrenia) and migraine, which was the only crosscorrelated neurological disorder, show enrichment to conserved regions (tables S10 and S12), whereas the other neurological disorders with similar numbers of loci (MS, Alzheimer's disease, and Parkinson's disease) do not (fig. S7, A and B). Enrichment to conserved regions was also observed for neuroticism, intelligence, and college attainment and to H3K9ac peaks for BMI (tables S11 and S12).

Discussion

By integrating and analyzing the genome-wide association summary statistic data from consortia of 25 brain disorders, we find that psychiatric disorders broadly share a considerable portion of their common variant genetic risk, especially across schizophrenia, MDD, bipolar disorder, anxiety disorder, and ADHD, whereas neurological disorders are more genetically distinct. Across categories, psychiatric and neurologic disorders share relatively little common genetic risk, suggesting that multiple different and largely independently regulated etiological pathways may give rise to similar clinical manifestations [e.g., psychosis, which manifests in both schizophrenia (35) and Alzheimer's disease (36)]. Except for migraine, which appears to share some genetic architecture with psychiatric disorders, the existing clinical delineation between neurology and psychiatry is corroborated at the level of common variant risk for the studied disorders.

On the basis of the observed results, we performed some exploratory analyses to address concerns about diagnostic overlap and misclassification, which are particularly relevant to psychiatric disorders, owing to their spectral nature. Given that the broad and continuous nature of psychiatric disorder spectra has long been clinically recognized (37-39) and that patients can, in small numbers, progress from one diagnosis to another (40), we evaluated to what extent this kind of diagnostic overlap could explain the observed correlations. Genetic correlation could arise if, for example, patients progress through multiple diagnoses over their lifetime or if some specific diagnostic boundaries between phenotype pairs are particularly porous to misclassification (table S5). Although, for instance, migraine and

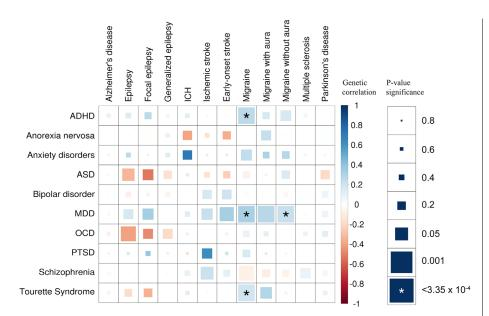


Fig. 3. Genetic correlations across neurological and psychiatric phenotypes. The color of each box indicates the magnitude of the correlation, and the size of the box indicates its significance (LDSC), with significant correlations filling each square completely. Asterisks indicate genetic correlations that are significantly different from zero after Bonferroni correction.

schizophrenia are unlikely to be mistaken for one another, there may be more substantial misclassification between particular psychiatric disorders, consistent with the clinical controversies in classification. Previous work (41) suggests that substantial misclassification (on the order of 15 to 30%, depending on whether it is uni- or bidirectional) is required to introduce false levels of genetic correlation. We found that the observed levels of correlation are unlikely to appear in the absence of underlying genetic correlation (table S6), as it is apparent that a very high degree of misclassification (up to 79%) would be required to produce the observed correlations in the absence of any true genetic correlation and that reasonably expected misclassification would have limited impact on the observed $r_{\rm g}$ (fig. S8). Therefore, these results suggest true sharing of a substantial fraction of the common variant genetic architecture among psychiatric disorders as well as between behavioral-cognitive measures and brain disorders. We also performed large-scale simulations to explore the effect of sample size, polygenicity, and degree of correlation on power to detect significant correlations. First, we established that the observed heritability of the simulated misclassified traits in the UK Biobank data behaves as would be theoretically expected (fig. S9A) and that the effects on observed correlation (fig. S9, B and C) are in line with the estimates from family data (41). Reasonably low levels of misclassification or changes to the exact level of heritability appear unlikely to induce significant correlations, as observed in the power analysis (fig. S10), though a lower observed heritability caused by substantial misclassification (fig. S9A) will decrease the power to estimate true genetic overlap.

The high degree of genetic correlation among the psychiatric disorders adds further evidence that current clinical diagnostics do not reflect specific genetic etiology for these disorders and that genetic risk factors for psychiatric disorders do not respect clinical diagnostic boundaries. Rather, this finding suggests a more interconnected genetic etiology, in contrast to that of neurological disorders, and underscores the need to refine psychiatric diagnostics. This study may provide important "scaffolding" to support a framework for investigating mental disorders, incorporating many levels of information to understand basic dimensions of brain function.

The observed positive genetic correlations are consistent with a few hypothetical scenarios. For example, this observation may reflect the existence of some portion of common genetic risk factors conferring risks for multiple psychiatric disorders and where other distinct additional factors, both genetic and nongenetic, contribute to the eventual clinical presentation. The presence of significant genetic correlation may also reflect the phenotypic overlap between any two disorders; for example, the sharing between schizophrenia and ADHD might reflect underlying difficulties in executive functioning, which are well-established in both disorders (42), and that the shared risk arises from a partial capture of its shared genetic component. Similarly, we might speculate that a shared mechanism underlying cognitive biases may extend from overvalued ideas to delusions (ranging from anorexia nervosa and OCD to schizophrenia), and that this heritable intermediate trait confers pleiotropic risk to multiple outcomes. This kind of latent variable could give rise to the observed genetic correlation between disorders, owing to the shared portion of variation affecting that variable. Though a combination of these is likely, more genome-wide significant loci are needed to evaluate these overlaps at the locus level.

Conversely, the low correlations observed across neurological disorders suggest that the current classification reflects relatively specific genetic etiologies, although the limited sample size for some of these disorders and the lack of inclusion of disorders conceived as "circuit-based" (e.g., restless legs syndrome, sleep disorders, and possibly essential tremor) constrain the full generalizability of this conclusion. On the basis of our observations, degenerative disorders (such as Alzheimer's and Parkinson's diseases) would therefore not be expected to share their polygenic risk profiles with a neuroimmunological disorder (such as MS) or neurovascular disorder (such as ischemic stroke). Similarly, we see limited evidence for the reported comorbidity between migraine with aura and ischemic stroke (43) ($r_{\rm g}$ = 0.29, P = 0.099); however, the standard errors of this comparison are too high to draw strong conclusions. At the disorder subtype level, migraine with and without aura ($r_g = 0.48, P = 1.79 \times 10^{-5}$) show substantial genetic correlation, whereas focal and generalized epilepsy (r_g = 0.16, P = 0.388) show much less.

The few significant correlations across neurology and psychiatry-namely, between migraine and ADHD, MDD, and TS-suggest modest shared etiological overlap across the neurology-psychiatry distinction. The comorbidity of migraine with MDD, TS, and ADHD has been previously reported in epidemiological studies (44-47), whereas the previously reported comorbidity between migraine and bipolar disorder seen in epidemiological studies (48) was not reflected in our estimate of genetic correlation ($r_g = -0.03$, P = 0.406).

Several phenotypes show only very low-level correlations with any of the other disorders and phenotypes that we studied, despite large sample size and robust evidence for heritability, which suggests that their common variant genetic risk may largely be unique. Alzheimer's disease, Parkinson's disease, and MS show extremely limited sharing with the other phenotypes and with each other. Neuroinflammation has been implicated in the pathophysiology of each of these conditions (49-51), as it has for migraine (52) and many psychiatric conditions, including schizophrenia (53), but no considerable shared heritability was observed with either of those conditions nor with Crohn's disease, nor did we observe enrichment for immune-related tissues in the functional partitioning (fig. S7) as observed for Crohn's disease. Although this does not preclude the sharing of individual neuroinflammatory mechanisms in these disorders, the large-scale lack of shared common variant genetic influences supports the distinctiveness of disorder etiology. Further, we observed significant enrichment of heritability for immunological cells and tissues in MS only, showing that inflammation-specific regulatory marks in the genome do not show overall enrichment for common variant risk for either Alzheimer's or Parkinson's diseases [though this does not preclude

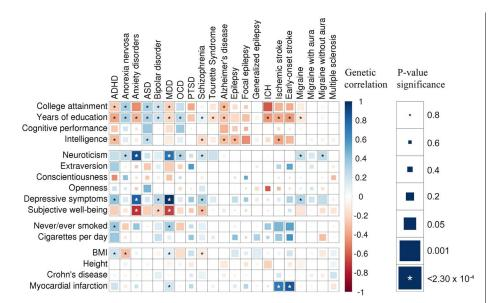


Fig. 4. Genetic correlations across brain disorders and behavioral-cognitive phenotypes. The color of each box indicates the magnitude of the correlation, and the size of the box indicates its significance (LDSC), with significant correlations filling each square completely. Asterisks indicate genetic correlations that are significantly different from zero after Bonferroni correction.

the effects of specific, not particularly polygenic neuroinflammatory mechanisms (54)]. Among psychiatric disorders, ASD and TS showed a similar absence of correlation with other disorders, although this may reflect small sample sizes.

Analysis of the Big Five personality measures suggest that the current sample sizes may be large enough for correlation testing. Neuroticism, which has by far the largest sample size, shows several significant correlations. Most significant of these was to MDD ($r_g = 0.737, P = 5.04 \times 10^{-96}$), providing evidence for the link between these phenotypes, as reported for polygenic risk scores (55) and twin studies (56, 57); as well as other psychiatric disorders (Fig. 4 and table S7B). The correlation between MDD and anxiety disorders, with a similar pattern of correlation and the dimensional measures of depressive symptoms, subjective well-being, and neuroticism suggests that they all tag a similar underlying etiology. The significant correlation between coronary artery disease and MDD supports the link between MDD and CAD (58), and the observed correlation between ADHD and smoking initiation ($r_g = 0.374$, $P = 3.15 \times 10^{-6}$) is consistent with the epidemiological evidence of overlap (59) and findings from twin studies (60).

For the neurological disorders, five (Alzheimer's disease, intracerebral hemorrhage, ischemic and early onset stroke, and migraine) showed significant negative genetic correlation to the cognitive measures, whereas two (epilepsy and focal epilepsy) showed moderate negative genetic correlation (fig. S5). For Alzheimer's disease, poor cognitive performance in early life has been linked to increased risk for developing the disorder (61), but to our knowledge no such connection has been reported for other phenotypes. Among the psychiatric disorders, ADHD, anxiety disorders, and MDD show a significant negative correlation to cognitive and education attainment measures, whereas the remaining five of the eight psychiatric disorders (anorexia nervosa, ASD, bipolar disorder, OCD, and schizophrenia) showed significant positive genetic correlation with one or more cognitive measures. These results suggest the existence of a link between cognitive performance in early life and the genetic risk for both psychiatric and neurological brain disorders. The basis of the genetic correlations between education, cognition, and brain disorders may have a variety of root causes, including indexing performance differences on the basis of behavioral dysregulation (e.g., ADHD relating to attentional problems during cognitive tests), or may reflect ascertainment biases in certain disorders conditional on impaired cognition (e.g., individuals with lower cognitive reserve being more rapidly identified for Alzheimer's disease), but the results could also suggest a direct link between the underlying

BMI shows significant positive genetic correlation to ADHD, consistent with a meta-analysis linking ADHD to obesity (62), and negative genetic correlation with anorexia nervosa, OCD, and schizophrenia. This is consistent with evidence for enrichment of BMI heritability in CNS tissues (26) that suggest neuronal involvement (63); this may also provide a partial genetic explanation for lower BMI in anorexia nervosa patients even after recovery (64). Given that no strong correlations were observed between BMI and any of the neurological phenotypes, BMI's brain-specific genetic architecture may be more closely related to behavioral phenotypes. Ischemic stroke and BMI show surprisingly little genetic correlation in this analysis (r_g = 0.07, P = 0.26), suggesting that although BMI is a risk factor for stroke (65), there is little evidence for shared common genetic effects. These analyses also suggest that the reported reduced rates of cardiovascular disease in individuals with histories of anorexia nervosa (66, 67) are more likely due to BMI-related secondary effects. The limited evidence of genetic correlation of anorexia nervosa with intracerebral hemorrhage, ischemic stroke, early onset stroke, and coronary artery disease suggests that any lower cardiovascular mortality is more likely due to direct BMI-related effects rather than to genetic risk variants.

The genetic correlation results presented here indicate that the clinical boundaries for the studied psychiatric phenotypes do not reflect distinct underlying pathogenic processes. This suggests that genetically informed analyses may provide a basis for restructuring of psychiatric nosology, consistent with twin- and family-based results. In contrast, neurological disorders show greater genetic specificity, and although it is important to emphasize that while some brain disorders are underrepresented here, our results demonstrate the limited evidence for widespread common genetic risk sharing between psychiatric and neurological disorders. However, we provide strong evidence that both psychiatric and neurological disorders show robust correlations with cognitive and personality measures, indicating avenues for follow-up studies. Further analysis is needed to evaluate whether overlapping genetic contributions to psychiatric pathology may influence treatment choices. Ultimately, such developments are promising steps toward reducing diagnostic heterogeneity and eventually improving the diagnostics and treatment of psychiatric disorders.

Materials and methods summary

We collected GWAS meta-analysis summary statistics for 25 brain disorders and 17 other phenotypes from various consortia and, where necessary, generated new, non-sex-stratified European cohortonly versions of the meta-analyses (25). All datasets underwent uniform quality control (25). For each trait, by using the LDSC framework (24), the total additive common SNP heritability present in the summary statistics (h^2g) was estimated by regressing the association χ^2 statistic of a SNP against the total amount of common genetic variation tagged by that SNP, for all SNPs. Genetic correlations ($r_{\rm g}$; i.e., the genome-wide average shared genetic risk) for pairs of phenotypes were estimated by regressing the product of z-scores, rather than the χ^2 statistic, for each phenotype and for each SNP. Significance was assessed by Bonferroni multiple testing correction via estimating the number of independent brain disorder phenotypes via matrix decomposition (25). Functional and partitioning analyses for the GWAS datasets were also performed using LDSC regression. Power analyses and simulation work to aid in interpretation of the results were conducted using genotype data from the UK Biobank resource (25).

REFERENCES AND NOTES

- 1. J. B. Martin, The integration of neurology, psychiatry, and neuroscience in the 21st century. Am. J. Psychiatry 159, 695-704 (2002). doi: 10.1176/appi.ajp.159.5.695; pmid: 11986119
- 2. J. W. Smoller, Disorders and borders: Psychiatric genetics and nosology. Am. J. Med. Genet. B. Neuropsychiatr. Genet. 162, 559-578 (2013). doi: 10.1002/ajmg.b.32174; pmid: 24132891
- T. R. Insel, P. S. Wang, Rethinking mental illness. JAMA 303, 1970-1971 (2010). doi: 10.1001/jama.2010.555; pmid: 20483974
- 4. T. J. Polderman et al., Meta-analysis of the heritability of human traits based on fifty years of twin studies. Nat. Genet. 47, 702-709 (2015). doi: 10.1038/ng.3285; pmid: 25985137
- 5. K. S. Kendler, C. A. Prescott, J. Myers, M. C. Neale, The structure of genetic and environmental risk factors for common psychiatric and substance use disorders in men and women. Arch. Gen. Psychiatry 60, 929-937 (2003). doi: 10.1001/archpsyc.60.9.929; pmid: 12963675
- 6. R. Jensen, L. J. Stovner, Epidemiology and comorbidity of headache. Lancet Neurol. 7, 354-361 (2008). doi: 10.1016/ S1474-4422(08)70062-0; pmid: 18339350
- 7. J. Nuyen et al., Comorbidity was associated with neurologic and psychiatric diseases: A general practice-based controlled study. J. Clin. Epidemiol. 59, 1274-1284 (2006). doi: 10.1016/ j.jclinepi.2006.01.005; pmid: 17098570
- 8. R. M. Hirschfeld et al., Screening for bipolar disorder in the community. J. Clin. Psychiatry 64, 53-59 (2003). doi: 10.4088/JCP.v64n0111; pmid: 12590624
- A. Pan, Q. Sun, O. I. Okereke, K. M. Rexrode, F. B. Hu, Depression and risk of stroke morbidity and mortality: A meta-analysis and systematic review. JAMA 306, 1241-1249 (2011). doi: 10.1001/jama.2011.1282; pmid: 21934057
- 10. A. Lo-Castro, P. Curatolo, Epilepsy associated with autism and attention deficit hyperactivity disorder: Is there a genetic link? Brain Dev. 36, 185-193 (2014). doi: 10.1016/ j.braindev.2013.04.013; pmid: 23726375
- 11. E. N. Bertelsen, J. T. Larsen, L. Petersen, J. Christensen, S. Dalsgaard, Childhood Epilepsy, Febrile Seizures, and Subsequent Risk of ADHD. Pediatrics 138, e20154654 (2016). doi: 10.1542/peds.2015-4654; pmid: 27412639
- 12. C. G. de Kovel et al., Recurrent microdeletions at 15q11.2 and 16p13.11 predispose to idiopathic generalized epilepsies. Brain 133, 23-32 (2010). doi: 10.1093/brain/awp262; pmid: 19843651
- 13. T. D. Graves, M. G. Hanna, Neurological channelopathies. Postgrad. Med. J. 81, 20-32 (2005). doi: 10.1136/ pgmj.2004.022012; pmid: 15640425
- 14. J. Haan, G. M. Terwindt, A. M. van den Maagdenberg, A. H. Stam, M. D. Ferrari, A review of the genetic relation between migraine and epilepsy. Cephalalgia 28, 105-113 (2008), pmid: 18197881
- 15. S. Debette et al., Common variation in PHACTR1 is associated with susceptibility to cervical artery dissection. Nat. Genet. 47, 78-83 (2015). doi: 10.1038/ng.3154; pmid: 25420145
- 16. S. M. Purcell et al., Common polygenic variation contributes to risk of schizophrenia and bipolar disorder. Nature 460, 748-752 (2009). pmid: 19571811
- 17. Cross-Disorder Group of the Psychiatric Genomics Consortium, Genetic relationship between five psychiatric disorders estimated from genome-wide SNPs. Nat. Genet. 45, 984-994 (2013). doi: 10.1038/ng.2711; pmid: 23933821
- 18. J. C. Lambert et al., Meta-analysis of 74,046 individuals identifies 11 new susceptibility loci for Alzheimer's disease. Nat. Genet. 45, 1452-1458 (2013). doi: 10.1038/ng.2802; pmid: 24162737
- 19. T. W. Mühleisen et al., Genome-wide association study reveals two new risk loci for bipolar disorder, Nat. Commun. 5. 3339 (2014). doi: 10.1038/ncomms4339; pmid: 24618891
- 20. V. Anttila et al., Genome-wide meta-analysis identifies new susceptibility loci for migraine. Nat. Genet. 45, 912-917 (2013). doi: 10.1038/ng.2676; pmid: 23793025
- 21. M. A. Nalls et al., Large-scale meta-analysis of genome-wide association data identifies six new risk loci for Parkinson's disease, Nat. Genet. 46, 989-993 (2014), doi: 10.1038/ ng.3043; pmid: 25064009
- 22. Schizophrenia Working Group of the Psychiatric Genomics Consortium, Biological insights from 108 schizophreniaassociated genetic loci. Nature 511, 421-427 (2014). doi: 10.1038/nature13595; pmid: 25056061
- 23. N. Solovieff, C. Cotsapas, P. H. Lee, S. M. Purcell, J. W. Smoller, Pleiotropy in complex traits: Challenges and strategies. Nat. Rev. Genet. 14, 483-495 (2013). doi: 10.1038/nrg3461; pmid: 23752797

- 24. B. Bulik-Sullivan et al., An atlas of genetic correlations across human diseases and traits. Nat. Genet. 47, 1236-1241 (2015). doi: 10.1038/ng.3406; pmid: 26414676
- 25. See materials and methods and other supplementary materials
- 26. H. K. Finucane et al., Partitioning heritability by functional annotation using genome-wide association summary statistics. Nat. Genet. 47, 1228-1235 (2015). doi: 10.1038/ng.3404; pmid: 26414678
- 27. M. H. de Moor et al., Meta-analysis of genome-wide association studies for personality. Mol. Psychiatry 17, 337-349 (2012). doi: 10.1038/mp.2010.128; pmid: 21173776
- 28. R. A. Power, M. Pluess, Heritability estimates of the Big Five personality traits based on common genetic variants. Transl. Psychiatry 5, e604 (2015). doi: 10.1038/tp.2015.96; pmid: 26171985
- 29. C. M. Haworth et al., The heritability of general cognitive ability increases linearly from childhood to young adulthood. Mol. Psychiatry 15, 1112-1120 (2010), doi: 10.1038/ mp.2009.55; pmid: 19488046
- 30. I. J. Deary et al., Genetic contributions to stability and change in intelligence from childhood to old age. Nature 482, 212-215 (2012). doi: 10.1038/nature10781; pmid: 22258510
- 31. S. De Rubeis et al., Synaptic, transcriptional and chromatin genes disrupted in autism. Nature 515, 209-215 (2014). doi: 10.1038/nature13772; pmid: 25363760
- 32. S. H. Lee et al., Estimation and partitioning of polygenic variation captured by common SNPs for Alzheimer's disease, multiple sclerosis and endometriosis. Hum. Mol. Genet. 22, 832-841 (2013). doi: 10.1093/hmg/dds491; pmid: 23193196
- 33. A. Okbay et al., Genome-wide association study identifies 74 loci associated with educational attainment. Nature 533, 539-542 (2016). doi: 10.1038/nature17671; pmid: 2722513
- 34. D. J. Smith et al., Genome-wide analysis of over 106 000 individuals identifies 9 neuroticism-associated loci. Mol. Psychiatry 21, 749-757 (2016). doi: 10.1038/mp.2016.49; nmid: 27067015
- 35. P. F. Buckley, B. J. Miller, D. S. Lehrer, D. J. Castle, Psychiatric comorbidities and schizophrenia. Schizophr. Bull. 35, 383-402 (2009). doi: 10.1093/schbul/sbn135; pmid: 19011234
- 36. C. G. Lyketsos et al., Mental and behavioral disturbances in dementia: Findings from the Cache County Study on Memory in Aging. Am. J. Psychiatry 157, 708-714 (2000). doi: 10.1176/appi.ajp.157.5.708; pmid: 10784462
- 37. R. Kendell, A. Jablensky, Distinguishing between the validity and utility of psychiatric diagnoses. Am. J. Psychiatry 160, 4-12 (2003). doi: 10.1176/appi.ajp.160.1.4; pmid: 12505793
- 38. A. S. Cristino et al., Neurodevelopmental and neuropsychiatric disorders represent an interconnected molecular system. Mol. Psychiatry 19, 294-301 (2014). doi: 10.1038/mp.2013.16; pmid: 23439483
- 39. D. A. Regier et al., Limitations of diagnostic criteria and assessment instruments for mental disorders. Implications for research and policy. Arch. Gen. Psychiatry 55, 109-115 (1998). doi: 10.1001/archpsyc.55.2.109; pmid: 9477922
- 40. T. M. Laursen, E. Agerbo, C. B. Pedersen, Bipolar disorder, schizoaffective disorder, and schizophrenia overlap: A new comorbidity index. J. Clin. Psychiatry 70, 1432-1438 (2009). doi: 10.4088/JCP.08m04807; pmid: 19538905
- 41. N. R. Wray, S. H. Lee, K. S. Kendler, Impact of diagnostic misclassification on estimation of genetic correlations using genome-wide genotypes. Eur. J. Hum. Genet. 20, 668-674 (2012). doi: 10.1038/ejhg.2011.257; pmid: 22258521
- 42. E. G. Willcutt, A. E. Doyle, J. T. Nigg, S. V. Faraone, B. F. Pennington, Validity of the executive function theory of attention-deficit/hyperactivity disorder: A meta-analytic review. Biol. Psychiatry 57, 1336-1346 (2005). doi: 10.1016/ j.biopsych.2005.02.006; pmid: 15950006
- 43. J. T. Spector et al., Migraine headache and ischemic stroke risk: An updated meta-analysis. Am. J. Med. 123, 612-624 (2010). doi: 10.1016/j.amjmed.2009.12.021; pmid: 20493462
- 44. O. B. Fasmer, A. Halmøy, K. J. Oedegaard, J. Haavik, Adult attention deficit hyperactivity disorder is associated with migraine headaches. Eur. Arch. Psychiatry Clin. Neurosci. 261, 595-602 (2011). doi: 10.1007/s00406-011-0203-9; pmid: 21394551
- 45. N. Breslau, R. B. Lipton, W. F. Stewart, L. R. Schultz, K. M. Welch, Comorbidity of migraine and depression: Investigating potential etiology and prognosis. Neurology 60, 1308-1312 (2003), doi: 10.1212/01 WNL.0000058907.41080.54; pmid: 12707434
- 46. K. R. Merikangas, J. Angst, H. Isler, Migraine and psychopathology. Results of the Zurich cohort study of young adults. Arch. Gen.

- Psychiatry 47, 849-853 (1990). doi: 10.1001/archpsyc.1990. 01810210057008; pmid: 2393343
- 47. G. Barabas, W. S. Matthews, M. Ferrari, Tourette's syndrome and migraine. Arch. Neurol. 41, 871-872 (1984). doi: 10.1001/ archneur.1984.04050190077018; pmid: 6589980
- 48. R. S. McIntyre et al., The prevalence and impact of migraine headache in bipolar disorder: Results from the Canadian Community Health Survey. Headache 46, 973-982 (2006). doi: 10.1111/j.1526-4610.2006.00469.x; pmid: 16732843
- 49. M. T. Heneka et al., Neuroinflammation in Alzheimer's disease. Lancet Neurol. 14, 388-405 (2015), doi: 10.1016/S1474-4422(15)70016-5; pmid: 25792098
- 50. E. C. Hirsch, S. Hunot, Neuroinflammation in Parkinson's disease: A target for neuroprotection? Lancet Neurol. 8, 382-397 (2009). doi: 10.1016/S1474-4422(09)70062-6; pmid: 19296921
- 51. E. M. Frohman, M. K. Racke, C. S. Raine, Multiple sclerosis—the plaque and its pathogenesis. N. Engl. J. Med. 354, 942-955 (2006). doi: 10.1056/NEJMra052130; pmid: 16510748
- 52. C. Waeber, M. A. Moskowitz, Migraine as an inflammatory disorder. Neurology 64 (Suppl 2), S9-S15 (2005). doi: 10.1212/ WNL.64.10_suppl_2.S9; pmid: 15911785
- 53. J. Steiner et al., Increased prevalence of diverse N-methyl-Daspartate glutamate receptor antibodies in patients with an initial diagnosis of schizophrenia: Specific relevance of IgG NR1a antibodies for distinction from N-methyl-D-aspartate glutamate receptor encephalitis. JAMA Psychiatry 70, 271–278 (2013). doi: 10.1001/2013.jamapsychiatry.86; pmid: 23344076
- 54. L. Jones et al., Convergent genetic and expression data implicate immunity in Alzheimer's disease. Alzheimers Dement. 11, 658-671 (2015). doi: 10.1016/j.jalz.2014.05.1757; pmid: 25533204
- 55. M. H. M. de Moor et al., Meta-analysis of Genome-wide Association Studies for Neuroticism, and the Polygenic Association With Major Depressive Disorder. JAMA Psychiatry 72, 642-650 (2015). doi: 10.1001/jamapsychiatry.2015.0554; pmid: 25993607
- 56. K. S. Kendler, M. Gatz, C. O. Gardner, N. L. Pedersen, Personality and major depression: A Swedish longitudinal, population-based twin study. Arch. Gen. Psychiatry 63, 1113-1120 (2006). doi: 10.1001/archpsyc.63.10.1113; pmid: 17015813
- 57. R. E. Ørstavik, K. S. Kendler, N. Czajkowski, K. Tambs, T. Reichborn-Kjennerud, The relationship between depressive personality disorder and major depressive disorder: A populationbased twin study. Am. J. Psychiatry 164, 1866-1872 (2007). doi: 10.1176/appi.ajp.2007.07010045; pmid: 18056242
- 58. H. Hemingway, M. Marmot, Evidence based cardiology: Psychosocial factors in the aetiology and prognosis of coronary heart disease. Systematic review of prospective cohort studies, BMJ 318, 1460-1467 (1999), doi: 10.1136/ bmj.318.7196.1460; pmid: 10346775
- 59. F. J. McClernon, S. H. Kollins, ADHD and smoking: From genes to brain to behavior. Ann. N. Y. Acad. Sci. 1141, 131-147 (2008). doi: 10.1196/annals.1441.016; pmid: 18991955
- 60. T. Korhonen et al., Externalizing behaviors and cigarette smoking as predictors for use of illicit drugs: A longitudinal study among Finnish adolescent twins. Twin Res. Hum. Genet. 13, 550-558 (2010). doi: 10.1375/twin.13.6.550; pmid: 21142931
- 61. D. A. Snowdon et al., Linguistic ability in early life and cognitive function and Alzheimer's disease in late life. Findings from the Nun Study. JAMA 275, 528-532 (1996). doi: 10.1001/ ama.1996.03530310034029; pmid: 8606473
- 62. S. Cortese et al., Association Between ADHD and Obesity: A Systematic Review and Meta-Analysis. Am. J. Psychiatry 173, 34-43 (2016). doi: 10.1176/appi.ajp.2015.15020266; pmid: 26315982
- 63. A. E. Locke et al., Genetic studies of body mass index yield new insights for obesity biology. Nature 518, 197-206 (2015). doi: 10.1038/nature14177; pmid: 25673413
- 64. L. Mustelin et al., Long-term outcome in anorexia nervosa in the community. Int. J. Eat. Disord. 48, 851-859 (2015). doi: 10.1002/eat.22415; pmid: 26059099
- 65. T. Kurth et al., Prospective study of body mass index and risk of stroke in apparently healthy women. Circulation 111, 1992-1998 (2005). doi: 10.1161/01.CIR.0000161822.83163.B6; pmid: 15837954
- 66. S. R. Korndörfer et al., Long-term survival of patients with anorexia nervosa: A population-based study in Rochester, Minn. Mayo Clin. Proc. 78, 278-284 (2003). doi: 10.4065/ 78.3.278; pmid: 12630579

67. P. F. Sullivan, Discrepant results regarding long-term survival of patients with anorexia nervosa? Mayo Clin. Proc. 78, 273-274 (2003). doi: 10.4065/ 78.3.273; pmid: 12630577

ACKNOWLEDGMENTS

We thank the members of the Neale and Daly laboratories for helpful discussions: R. Hoskins, J. Wessman, and J. Martin for comments on the manuscript; M. Whittall for inspiration; S. Knemeyer for help with the summary figure: C. Hammond for organizational assistance; and the patients and participants of the respective consortia for their participation. Data on coronary artery disease have been contributed by CARDIoGRAMplusC4D investigators and have been downloaded from www.cardiogramplusc4d.org. matSpD (Matrix Spectral Decomposition method) is available at neurogenetics.qimrberghofer.edu.au/matSpD/. This research was conducted using the UK Biobank resource (application 18597). Funding: This work was supported by grants 1R01MH10764901 and 5U01MH09443203 from the National Institute of Mental Health, as well as the Orion Farmos Research Foundation (V.A.) and the Fannie and John Hertz Foundation (H.K.F.). Consortium specific funding is detailed in the supplementary materials ("Study-specific acknowledgments"). Author contributions: V.A., A.C., and B.M.N. conceived of and coordinated the study; V.A., B.B.S., H.K.F., R.W., and P.T. contributed methodology; B.B.S. and H.K.F. contributed software; V.A. and B.M.N. conducted the statistical analysis; B.M.N. obtained funding and provided resources; R.W., J.B., L.D., V.E.-P., G.F., P.G., R.M., N.P., S.R., Z.W., and D.Y. were responsible for curation of disorder-specific data; P.H.L. and C.C. helped with data interpretation; V.A. and B.M.N. wrote the original draft, and all authors contributed to review and editing; V.A. provided the visualization; G.B., C.B., M.Daly, M.Dichgans, S.V.F., R.G., P.H., K.K., B.K., C.A.M., A.P., J.S., P.S., J.W., N.W., C.C., A.P., J.S., P.S., J.R., A.C., and B.M.N. provided supervision and project administration; and the remaining authors contributed disorder-specific sample collection and/or analysis. Consortium-specific personnel lists can be found in the supplementary materials. Competing interests: The authors declare no competing interests. Data and materials availability: Data sources for the GWAS summary statistics used in the study and their availability, as well as the study-specific acknowledgments, are provided in the supplementary materials (table S13 and supplementary text, respectively).

The Brainstorm Consortium

Verneri Anttila^{12,3*}, Brendan Bulik-Sullivan^{1,3}, Hilary K. Finucane^{2,3,4,5}, Raymond K. Walters^{1,2,3}, Jose Bras^{6,7}, Laramie Duncan^{1,2,3,8}, Valentina Escott-Price⁹¹⁰, Guido J. Falcone^{11,12,13}, Padhraig Gormley^{1,2,3,11}, Rainer Malik¹⁴, Nikolaos A. Patsopoulos^{3,15}, Stephan Ripke^{1,2,3,16} Yali Wei¹⁷, Dongmei Yu²¹¹, Phil H. Lee²¹¹, Patrick Turley¹³, Benjamin Grenier-Boley^{18,1920}, Vincent Chouraki^{18,19,20,22}, Yoichiro Kamatani^{22,23}, Claudine Berr^{24,25,26}, Luc Letenneur^{27,28}, Didier Hannequin^{29,30}, Philippe Amouyel^{18,19,20,21}, Anne Boland³¹, Jean-François Deleuze³¹, Emmanuelle Duron^{32,33}, Badri N. Vardarajan³⁴, Christiane Reitz³⁵, Alison M. Goate³⁶, Matthew J. Huentelman³⁷ M. Ilyas Kamboh³⁸, Eric B. Larson^{39,40}, Ekaterina Rogaeva⁴¹, M. Ilyas Kambon**, Eric B. Larson****, Ekaterina Kogaeva**, Peter St George-Hyslop^{41,42}, Hakon Hakonarson^{43,44,45}, Walter A. Kukull⁴⁶, Lindsay A. Farrer⁴⁷, Lisa L. Barnes^{48,45,50}, Thomas G. Beach⁵¹, F. Yesim Demirci³⁸, Elizabeth Head⁵², Christine M. Hulette⁵³, Gregory A. Jicha⁵⁴, John S.K. Kauwe⁵⁵, Jeffrey A. Kaye⁵⁶, James B. Leverenz⁵⁷, Allan I. Levey⁵⁸, Andrew P. Lieberman⁵⁹, Vernon S. Pankratz⁶⁰, Wayne W. Poon⁶¹, Joseph F. Quinn^{62,63}, Andrew J. Saykin⁶⁴, Lon S. Schneider⁶⁵, Amanda G. Smith⁶⁶, Joshua A. Sonnen^{67,68}, Robert A. Stern⁶⁹, Vivianna M. Van Deerlin⁷⁰, Linda J. Van Eldik⁵², Denise Harold⁷¹, Giancarlo Russo⁷², David C. Rubinsztein^{73,74}, Anthony Bayer⁷⁵, Magda Tsolaki^{76,77}, Petra Proitsi⁷⁸, Nick C. Fox^{79,6}, Harald Hampel^{80,81,82,83}, Michael J. Owen^{84,85}, Simon Mead⁸⁶, Peter Passmore⁸⁷, Kevin Morgan⁸⁸, Markus M. Nöthen^{89,90}, Martin Rossor⁹¹, Michelle K. Lupton^{92,93}, Per Hoffmann^{89,90,94,95}, Johannes Komhuber⁹⁶, Brian Lawlor³⁷, Andrew McQuillin⁹⁸, Ammar Al-Chalabi^{99,100}, Joshua C. Bis¹⁰¹, Agustin Ruiz^{102,103}, Mercè Boada¹⁰², Sudha Seshadri^{104,105,105}, Alexa Beiser^{107,108,106}, Kenneth Rice¹⁰⁹, Sven J. van der Lee¹¹⁰, Philip L. De Jager¹¹¹, Daniel H. Geschwind^{112,113,114} Matthias Riemenschneider¹¹⁵. Steffi Riedel-Heller¹¹⁶. Jerome I. Rotter¹¹⁷. Gerhard Ransmayr¹¹⁸, Bradley T. Hyman^{12,13}, Carlos Cruchaga¹²⁰, Montserrat Alegret¹⁰², Bendik Winsvold^{121,122}, Priit Palta^{123,124}, Kai-How Farh^{125,3}, Ester Cuenca-Leon^{11,3,2}, Nicholas Furlotte¹²⁶, Tobias Kurth¹²⁷, Lannie Ligthart¹²⁸, Gisela M.Terwindt¹²⁹ Tobias Freilinger^{130,131}, Caroline Ran¹³², Scott D.Gordon⁹², Guntram Borck¹³³, Hieab H.H. Adams^{110,134}, Terho Lehtimaki¹³⁵, Juho Wedenoja^{136,137}, Julie E. Buring¹³⁸, Markus Schürks¹³⁹, Maria Hrafnsdottir¹⁴⁰, Jouke-Jan Hottenga^{128,141}, Brenda Penninx¹⁴²,

Ville Artto¹⁴³, Mari Kaunisto¹²³, Salli Vepsäläinen¹⁴³, Nicholas G. Martin⁹⁶, Grant W. Montgomery^{92,144}, Miţa I. Kurki^{1,3,11,123}, Eija Hamālainen^{1,23}, Halilang Huang^{1,2,145}, Jie Huang^{1,46,147}, Cynthia Sando^{1,48}, Caleb Webber^{1,48,10}, Bertram Muller-Myhsok^{1,49,150,151}, Stefan Schreiber^{1,52,153}, Veikko Salomaa^{1,54}, Elizabeth Leehrer^{1,55}, Charles Schreiber^{1,52,153}, Veikko Salomaa^{1,54}, Elizabeth Leehrer^{1,55}, Carrier^{1,54}, Salomaa^{1,54}, Carrier^{1,54}, Salomaa^{1,54}, Carrier^{1,54}, Salomaa^{1,54}, Carrier^{1,54}, Salomaa^{1,54}, Carrier^{1,54}, Carrier^{1,54}, Salomaa^{1,54}, Carrier^{1,54}, Salomaa^{1,54}, Carrier^{1,54}, Salomaa^{1,55}, Carrier^{1,55}, Hartmut Göbel¹⁵⁶, Alfons Macaya¹⁵⁷, Patricia Pozo-Rosich^{158,159}, Thomas Hansen^{160,161}, Thomas Werge^{161,162,163}, Jaakko Kaprio^{123,137}, Andres Metspalu¹²⁴, Christian Kubisch¹⁶⁴, Michel D. Ferrari¹²⁹, Andrea C. Belin¹³², Arn M. J. M. van den Maagdenberg^{166,129}, John-Anker Zwart¹⁶⁷, Dorret Boomsma^{168,128}, Nicholas Eriksson¹²⁶, Jes Olesen¹⁶⁰, Daniel I. Chasman^{169,13}, Dale R. Nyholt¹⁷⁰ Jes Olesen , Daline I. Orlasman , Dale N. Hymon, , Andreja Avbersek⁷⁷, Larry Baum¹⁷², Samuel Berkovic¹⁷³, Jonathan Bradfield¹⁷⁴, Russell Buono^{175,176,177}, Claudia B. Catarino^{171,178}, Patrick Cossette¹⁷⁹, Peter De Jonghe^{180,181,182}, Chantal Depondt¹⁸³, Dennis Dlugos^{184,185}, Thomas N. Ferraro^{186,187}, Jacqueline French¹⁸⁸, Helle Higlgrim¹⁸⁹, Jennifer Jamnadas-Khoda^{171,190}, Reetta Kälviäinen^{192,193}, Wolfram S. Kunz^{194,195}, Holger Lerche¹³¹, Costin Leu¹⁹⁶, Dick Lindhout^{197,198}, Warren Lo^{199,200}, Daniel Lowenstein²⁰¹, Mark McCormack^{202,203}, Rikke S. Møller^{204,205}, Anne Molloy²⁰⁶, Ping-Wing Ng^{207,208}, Karen Oliver²⁰⁹, Michael Privitera^{210,211} Rodney Radtke²¹², Ann-Kathrin Ruppert²¹³, Thomas Sander²¹³, Steven Schachter^{214,12,13}, Christoph Schanigr^{215,216}, Ingrid Scheffer^{217,218,219}, Susanne Schoch²²⁰, Sanjay M. Sisodiya^{221,222}, Ingrid Scherrer Sanjay M. Sisodiya Philip Smith²²³ Michael Sperling²²⁴, Pasquale Striano²²⁵, Rainer Surges^{226,227} G. Neil Thornas²²⁸, Frank Visscher²²⁹ Christopher D. Whelan²⁰², Federico Zara²³⁰, Erin L. Heinzen²³¹, Anthony Marson^{232,233}, Felicitas Becker^{234,235}, Hans Stroink²³⁶, Fritz Zimprich²³⁷, Thomas Gasser^{238,239}, Raphael Gibbs²⁴⁰ Peter Heutink^{239,238}, Maria Martinez^{241,242}, Huw R. Morris²²¹, Manu Sharma²⁴³, Mina Ryten²²¹, Kin Y. Mok^{7,245} Sara Pulit^{246,247,3}, Steve Bevan²⁴⁸, Elizabeth Holliday²⁴⁹, John Attia^{250,251}, Thomas Battey^{11,253}, Giorgio Boncoraglio^{254,255}, Jorin Atta——, normas Battey—, clorgio boricoragino—, vincent Thijs^{219,256}, Wei-Min Chen²⁵⁷, Fraxton Mitchell^{258,259}, Peter Rothwell²⁶⁰, Pankaj Sharma^{261,262}, Cathie Sudlow²⁶³, Astrid Vicente^{264,265}, Hugh Markus²⁶⁶, Christina Kourkoulis^{3,119,11}, Joana Pera²⁶⁷, Miriam Raffeld^{3,11,119,268}, Scott Silliman²⁶⁹, Vesna Boraska Perica²⁷⁰, Laura M. Thornton²⁷¹, Laura M. Huckins²⁷² N. William Rayner^{273,274,275}, Cathryn M. Lewis²⁷⁶, Monica Gratacos²⁷⁷ Filip Rybakowski²⁷⁸, Anna Keski-Rahkonen²⁷⁹, Anu Raevuori^{280,279}, James I. Hudson²⁸¹, Ted Reichborn-Kjennerud^{282,283}, Palmiero Monteleone²⁸⁴, Andreas Karwautz²⁸⁵, Katrin Mannik^{124,286} Jessica H. Baker²⁷¹, Julie K. O'Toole²⁸⁷, Sara E. Trace²⁸⁸, Oliver S. P. Davis²⁸⁹, Sietske G. Helder^{290,276}, Stefan Ehrlich²⁹¹, Beate Herpertz-Dahlmann²⁹², Unna N. Danner^{293,294} Annemarie A. van Elburg^{293,294}, Maurizio Clementi²⁹⁵,
Monica Forzan²⁹⁶, Elisa Docampo^{297,298}, Jolanta Lissowska²⁹⁹, Monica Forzari -, Elisa Docarripo ----, Jolantia Lissowska -, Joanna Hauser ³⁰⁰, Alfonso Tortorella ³⁰¹, Mario Maj ³⁰², Fragiskos Gonidakis ³⁰³, Konstantinos Tziouwas ³⁰⁴, Hana Papezova ^{305,306}, Zeynep Yilmaz ²⁷⁷, Gudrun Wagner ³⁰⁷, Sarah Cohen-Woods ³⁰⁸, Stefan Herms⁸⁹⁹⁰⁹⁴⁹⁵, Antonio Julia³¹¹, Raquel Rabionei^{312,313,314,315}, Danielle M. Dick³¹⁶, Samuli Ripattil^{22,137,317}, Ole A. Andreassen^{318,319} Thomas Espeseth^{318,320,321}, Astri J. Lundervold^{322,321}, Vidar M. Steen^{323,224} Dilla Pinto^{325,326,327,328}, Vidar M. Steeri — Dallia Filing Stephen W. Scherer^{330,331}, Harald Aschauer³³². Alexandra Schosser^{333,334}, Lars Alfredsson³³⁵, Leonid Padyukov³³⁶, Katherine A. Halmi³³⁷, James Mitchell^{338,339}, Michael Strober³⁴⁰, Katherine A. Halmi³², James Mitchell³⁸, S., Michael Strober³⁴⁰, Andrew W. Bergen³⁴¹, 34, Walter Kaye³⁴³, Jin Peng Szatkiewicz²⁷, Bru Cormand³¹², 313,314,344, Josep Antoni Ramos-Quiroga³⁴⁶,346,348,347, Cristina Sánchez-Mora³⁴⁶,345,348, Marta Ribasés³⁴⁶,345,348, Miguel Casaa³⁴⁹,350,346,351, Amaia Hervas³⁵², Maria Jesús Arranz³⁵³, Jan Haaviki³⁵⁴,355, Tetyana Zayats³⁵⁴, Stefan Johansson³⁵⁶,324, Nigel Williams⁹, Astrid Dempfle³⁵⁷, Aribert Rothenberger³⁵⁸, Jonna Kuntsi³⁵⁹, Robert D. Oadea³⁶⁰, Tobias Banaschewski³⁶¹, Pethore Cresle³⁶²,363,364, Jen M. P. Britang³⁶⁵,366, Jen M. P. Britang³⁶⁵, Jen M. P. Bri Johna Nurisi , robert D. Galdes , Tudias bariasuliewani , Barbara Franke ^{362,363,364}, Jan K. Buitelaar ^{365,366} Alejandro Arias Vasque ³⁶⁷, Alysa E. Doyle^{119,13}, Andreas Reif ³⁶⁸, Klaus-Peter Lesch ^{369,370,371}, Christine Freitag ³⁷², Olga Rivero ³⁷¹, Haukur Palmason¹⁴⁰, Marcel Romanos³⁷³, Kate Langley^{374,84}, Marcella Rietschel³⁷⁵, Stephanie H. Witt³⁷⁵, Soeren Dalsgaard^{376,163,377}, Anders D. Børglum^{378,163,379,380}, Irwin Waldman³⁸¹, Beth Wilmot³⁸², Nikolas Molly³⁸³, Irwin waldrian**, Bern Wilriot**, Nikolas Wolijo**, Claiton H.D. Bau^{384,385}, Jennifer Crosbie^{386,387}, Russell Schachar^{388,387}, Sandra K. Loo³⁸⁹, James J. McGough³⁹⁰, Eugenio H. Grevet^{385,392}, Sarah E. Medland³², Elise Robinson^{1,2,5}, Lauren A. Weiss^{393,394,395}, Elena Bacchelli³⁹⁶, Anthony Bailey^{397,398}, Vanessa Bal^{393,394,395}, Agatino Battaglia³⁹⁹, Catalina Betancur⁴⁰⁰, ^{389,001}, ^{389,001}, Agatino Battaglia³⁹⁹, Catalina Betancur⁴⁰⁰, Patrick Bolton^{359,401}, Rita Cantor⁴⁰², Patricia Celestino-Soper⁴⁰³, Geraldine Dawson⁴⁰⁴, Silvia De Rubeis^{325,326,407}, Geracione Dawson^{**}, Silvia De Kudeis^{*} Frederico Duque^{406,405}, Andrew Green^{408,409}, Sabine M. Klauck⁴¹⁰, Marion Leboyer^{41,42,415}, Pat Levitt^{414,65} Elena Maestrini³⁹⁵, Shrikant Mane^{415,416}, Daniel Moreno-De-Luca⁴¹⁷, Jeremy Parr^{418,419,420}, Regina Regan^{409,421}, Abraham Reichenberg²⁷², Sven Sandin^{325,326,422}, Jacob Vorstman^{423,424}, Thomas Wassink⁴²⁵, Ellen Wijsman^{426,109},

Bernadette Rogé^{433,434,435}, Tiago Magalhaes^{421,436}, Dan Arking⁴³⁷, Thomas G. Schulze^{438,439,375,440,441}, Robert C. Thompson^{442,443}, Jana Strohmaier^{375,444}, Keith Matthews^{445,446}, Ingrid Melle^{447,448}, Jaria stronmaier Rein Mattnews , ingrio Meile Derek Morris⁴⁴⁹, Douglas Blackwood⁴⁵⁰, Andrew McIntosh⁴⁵⁰, Sarah E. Bergen⁴²², Martin Schalling^{451,452}, Stéphane Jamain^{411,412,413}, Anna Maaser^{90,89}, Sascha B. Fischer^{94,458}, Céline S. Reinbold^{94,458}, Janice M. Fullerton^{454,455}, José Guzman-Parra^{456,457} Fermin Mayoral^{456,457}, Peter R. Schofield^{454,455}, Sven Cichon^{94,458,460}, Thomas W. Mühleisen 460,458, Franziska Degenhardt 461, Johannes Schumacher 461, Michael Bauer 462, Philip B. Mitchell 463,464 Jonannes Schumacher ", Michael Bauer ", Philip B, Mitchell ", Elliot S, Gershon⁴⁶⁵, John Rice⁴⁶⁶, James B, Potash⁴⁶⁹, Peter P, Zandi⁴⁶⁷, Nick Craddock⁸⁴, I, Nicol Ferrier¹¹⁸, Martin Alda^{468,469}, Guy A, Rouleau^{470,471}, Gustavo Turecki⁴⁷², Roel Ophoff^{474,475}, Carlos Pato⁴⁷⁶, Adebayo Anjorin⁴⁷³, Eli Stahl^{272,317}, Markus Leber⁴⁷⁷, Piotr M. Czerski⁴⁷⁸, Cristiana Cruceanu^{479,480}, Ian R. Jones⁴⁸¹, Danielle Posthuma^{482,483}, Till F.M. Andlauer^{149,484} Andreas J. Forstner^{90,89,95,94,486}, Fabian Streit³⁷⁵, Andreas J. Forstner Habian Streit**, Fabian Streit**, Bernhard T. Baune⁴⁸⁷, Tracy Air⁴⁸⁷, Grant Sinnamon^{489,490}, Naomi R. Wray^{144,488}, Donald J. MacIntyre⁴⁹¹, David Porteous⁴⁹², Georg Homuth⁴⁹³, Margarita Rivera^{494,276}, Jakob Grove^{163,379,378,495}, Georg Hollhull , Margarita Krieda I. Jakob Grove Christel M. Middeldorp^{496,497,128}, Jan Hickia⁴⁹⁸, Michele Pergadia¹²⁰, Divya Mehta^{499,500}, Johannes H. Smit^{442,502,503}, Rick Jansen¹⁴², Eco de Geus^{128,502}, Erin Dunn^{11,501}, Qingqin S. Li⁵⁰⁴, Matthias Nauck^{505,506}, Robert A. Schoevers⁵⁰⁷, Aartjan TF Beekman^{142,508}, James A. Knowles⁵⁰⁹ Alexander Viktorin⁴²², Paul Arnold^{510,511,424}, Cathy L. Barr^{512,388,387}, Gabriel Bedoya-Berrio⁵¹³, O. Joseph Bienvenu⁵¹⁴, Helena Brentani⁵¹⁵, Christie Burton³⁸⁸, Beatriz Camarena³¹⁶, Carolina Cappi⁵¹⁵, Danielle Cath^{318,519}, Maria Cavallini⁵²⁰, Daniele Cusi⁵²¹, Sabrina Darrow⁵²², Damiaan Denys^{524,525}, Eske M. Derks⁹² Andrea Dietrich^{517,526}, Thomas Fernandez⁵²³, Martijn Figee^{524,325}, Nelson Freimer⁴⁷⁴. Gloria Gerber¹¹. Marco Grados⁴⁴⁰. Nelson Freinter**, Gloria Gerber*, Marco Grados**,
Frica Greenberg¹¹⁹, Gregory L. Hanna⁴⁴³, Andreas Hartmann^{527,528,529},
Matthew E. Hirschtritt^{333,399}, Pieter J. Hoekstra⁵²⁶,
Alden Huang^{530,390}, Chaim Huyser^{531,532}, Cornelia Illmann¹¹⁹,
Michael Jenike¹³, Samuel Kuperman⁵³³, Bennett Leventhal⁶²²,
Christine Lochner⁵³⁴, Gholson J. Lyon⁵³⁵, Fabio Macciard⁵³⁶, Marcos Madruga-Garrido⁵³⁸, Irene A. Malaby⁵³⁷, Athanasios Maras⁵³⁹, Lauren McGrath⁵⁴⁰, Eurípedes C. Miguel⁵⁴¹, Pablo Mir^{542,543} Gerald Nestadt⁴⁴⁰, Humberto Nicolini^{544,545}, Michael S. Okun^{546,547,548} Andrew Pakstis⁴¹⁶, Peristera Paschou⁵⁵⁰, John Piacentini³⁹⁰, Christopher Pittenger⁵⁴⁹, Kerstin Plessen^{551,552}, Vasily Ramensky⁵⁵³, Eliana M. Ramos⁵⁵⁴, Victor Reus^{393,395}, Margaret A. Richter^{555,556}, Mark A. Riddle⁵¹⁴, Mary M. Robertson⁵⁵⁷, Veit Roessner⁵⁵⁸ Maria Rosário^{559,560}, Jack F. Samuels⁴⁴⁰, Paul Sandor^{556,561,562}, Dan J. Stein^{563,534}, Fotis Tsetsos⁵⁶⁴, Filip Van Nieuwerburgh⁵⁶⁵ Dan J. Steinberg, Fotis Tsetsos-st, Filip Van Nieuwerburgh Sarah Weatherall J. Jens R. Wendland⁵⁶⁵, Tomasz Wolanczyk⁵⁶⁷, Yulia Worbe^{565,569,570}, Gwyneth Zai⁵⁶⁵, Fernando S. Goes⁴⁴⁰, Nicole McLaughlin^{571,572}, Paul S. Nestadt⁴⁴⁰, Hans-Jorgen Grabe⁵⁷³, Christel Depienne^{574,575,576}, Anuar Konkashbaev⁵⁷⁷, Nuria Lanzagorta⁵⁴⁵, Ana Valencia-Duarte^{578,579}, Elvira Bramon⁹⁸, Nurla Latrazgorta , Aria valencia-bualte , Elvira brannon , Nancy Buccola⁵⁶⁰, Wiepke Cahn⁵⁸¹, Murray Cairns^{582,585,584}, Siow A. Chong⁵⁸⁵, David Cohen^{585,587}, Benedicto Crespo-Facorro^{588,348}, James Crowley²⁸⁸, Michael Davidson^{589,590}, Lynn DeLisi^{591,13}, Timothy Dinan^{592,593}, Gary Donohoe⁵⁹⁴, Elodie Drapeau^{272,325,326}, Jubao Duan^{595,596}, Lieuwe Haan^{524,597}, David Hougaard⁵⁹⁸ Sena Karachanak-Yankova⁵⁹⁹, Andrey Khrunin⁶⁰⁰, Janis Klovins⁶⁰¹, Vaidutis Kučinskas⁶⁰², Jimmy Lee Chee Keong⁶⁰³, Vaidutis Kučinskas^{XX,} Jimmy Lee Chee Keong^{XX, S} Svetlana Limborska⁶⁰⁴, Carmel Loughland^{605,250}, Jouko Lönnqvist^{154,606}, Brion Maher⁴⁶⁷, Manuel Mattheisen^{607,608,609}, Colm McDonald^{610,611}, Kieran C. Murphy¹², Igor Nenadic^{613,614}, Jim van Os^{581,615,616}, Christos Pantelis^{617,618,219}, Michele Pato⁴⁷⁶, Tracey Petryshen^{2,11}, Digby Quested^{619,620}, Panos Roussos²⁷² Hacey Petryshen - Digby Quested - Arabs Roussos - Alan R. Sanders ^{621,596}, Ulrich Schall²⁵⁰, Sibylle G. Schwab⁶², Kang Sim^{623,624,585}, Hon-Cheong So^{625,626,627}, Elisabeth Stögmann²³⁷, Mythily Subramaniam ^{585,624}, Draga Toncheva⁵⁹⁹ John Waddington²⁰², James Walters^{84,85}, Mark Weiser^{590,628}, Wei Cheng²⁷¹, Robert Cloninger⁶²⁹, David Curtis^{630,631} wer cheng , Robert Clorlinger , Bavid Curris , Bavid Curris , Robert Clorlinger , Bavid Curris , Barbard St. School Schoo Kenneth S. Kendler⁶⁴³, Bobby Koeleman⁶⁴⁴, Carol A. Mathews^{645,548}, Alkes Price^{3,5}, Jeremiah Scharf^{2,3,11,646,12,13}, Pamela Sklar²⁷², Julie Williams^{9,10}, Nicholas W. Wood^{7,630}, Chris Cotsapas^{3,647}, Aarno Palotie^{1,2,31,1,2,1,3,23}, Jordan W. Smoller^{2,11}, Patrick Sullivan^{641,648}, Jonathan Rosand^{3,11,12,13}, Aiden Corvin^{2,649}*†, Benjamin M. Neale^{12,3}*†

¹Analytic Translational Genetics Unit Massachusetts General Hospital and Harvard Medical School, Boston, Massachusetts, USA. ²Stanley Center for Psychiatric Research, Broad Institute of MIT and

Edwin Cook⁴²⁷, Susan Santangelo^{429,430}, Richard Delorme^{431,432},

Harvard, Cambridge, Massachusetts, USA. ³Program in Medical and Population Genetics, Broad Institute of MIT and Harvard, Cambridge, Massachusetts, USA. ⁴Department of Mathematics, Massachusetts Institute of Technology, Cambridge, Massachusetts, USA. 5Department of Epidemiology, Harvard T.H. Chan School of Public Health, Boston, Massachusetts, USA. ⁶UK Dementia Research Institute, University College London, London, UK, 7Department of Molecular Neuroscience. Institute of Neurology, University College London, London, UK. ⁸Department of Psychiatry and Behavioral Science, Stanford University, Stanford, California, USA. 9Cardiff University, Medical Research Council Center for Neuropsychiatric Genetics & Genomics, Institute of Psychology, Medicine & Clinical Neuroscience, Cardiff, UK. ¹⁰Dementia Research Institute, Cardiff University, Cardiff, UK. ¹¹Center for Genomic Medicine, Massachusetts General Hospital, Boston, MA. USA. ¹²Department of Neurology, Massachusetts General Hospital, Boston, MA, USA. ¹³Harvard Medical School, Boston, MA, USA. ¹⁴Institute for Stroke and Dementia Research (ISD), University Hospital, LMU Munich, Munich, Germany. 15 Department of Neurology, Brigham & Women's Hospital, Harvard Medical School, Boston, MA, USA. ¹⁶Charite Universitatsmedizin Berlin, Berlin, Germany. ¹⁷Department of Computer Science, New Jersey Institute of Technology, New Jersey, USA. ¹⁸INSERM U1167 LabEx DISTALZ, Lille, France. ¹⁹Institut Pasteur de Lille, U1167, Lille, France. ²⁰Université de Lille, U1167, RID-AGE, Risk Factors and Molecular Determinants of Aging-Related Diseases, Lille, France, 21Centre Hosp, Univ Lille, Lille, France. ²²Laboratory for Statistical Analysis, RIKEN Center for Integrative Medical Sciences, Yokohama, Japan. ²³Center for Genomic Medicine, Kyoto University Graduate School of Medicine, Kyoto, Japan. ²⁴INSERM U1061 - Neuropsychiatry: Epidemiological and Clinical Research, Montpellier, France. ²⁵University of Montpellier, Montpellier, France. ²⁶Memory Research and Resources Center, Department of Neurology, Montpellier University Hospital Gui de Chauliac, Montpellier, France. 27 INSERM, UMR 1219, Bordeaux, France. ²⁸University of Bordeaux, Bordeaux, France. ²⁹Rouen University Hospital, Rouen, France. 30 Inserm U1245, Rouen, France. 31 Centre National de Recherche en Génomique Humaine (CNRGH), Institut de biologie François Jacob, CEA, Evry, France. 32 Department of Gerontology, Hôpital Broca, AH-HP, Paris, France. 33Hôpital Paul Brousse Université Paris Sud XI, Le Kremlin-Bicêtre, Paris, France. ³⁴Gertrude H. Sergievsky Center and Dept of Neurology, Columbia University, New York, NY, USA. 35Columbia University, New York, NY, USA. 36Department of Neuroscience, Icahn School of Medicine at Mount Sinai, New York, NY, USA. 37 Translational Genomics Research Institute, Neurogenomics Division, Phoenix, AZ, USA. 38University of Pittsburgh, Pittsburgh, PA, USA. 39Kaiser Permanente Washington Health Research Institute, Seattle, WA, USA. 40 Department of Medicine, University of Washington, WA, USA. 41 Tanz Centre for Research in Neurodegenerative Diseases, University of Toronto, Toronto, Canada. 42 Cambridge Institute for Medical Research, University of Cambridge, Cambridge, UK. ⁴³Center for Applied Genomics of The Children's Hospital of Philadelphia, Philadelphia, PA. USA. ⁴⁴Division of Human Genetics, Children's Hospital of Philadelphia, Philadelphia, PA, USA. 45Department of Pediatrics, The Perelman School of Medicine, University of Pennsylvania, Philadelphia, PA, USA. 46National Alzheimer Coordinating Center (NACC), Department of Epidemiology, University of Washington, Seattle, WA, USA. 47Department of Medicine, Boston University School of Medicine, Boston, MA, USA. ⁴⁸Rush Alzheimers Disease Center, Chicago, IL, USA. ⁴⁹Department of Neurological Sciences, Rush Medical College, Chicago, IL, USA. ⁵⁰Department of Behavioral Sciences, Rush Medical College, Chicago, IL, USA. 51Banner Sun Health Research Institute, Sun City, AZ, USA. 52 Sanders-Brown Center on Aging, University of Kentucky, Lexington, KY, USA. 53 Department of Pathology, Duke University School of Medicine, Durham, NC, USA. 54College of Medicine, University of Kentucky, Lexington, KY, USA. 55 Department of Biology, Brigham Young University, Provo, UT, USA. 56 Layton Aging & Alzheimer's Disease Center, Oregon Health & Science University, Portland, OR, USA, 57Lou Ruyo Center for Brain Health, Neurological Institute, Cleveland Clinic, Cleveland, OH, USA. 58 Department of Neurology, School of Medicine, Emory University, Atlanta, GA, USA. ⁵⁹Department of Pathology, University of Michigan Medical School, Ann Arbor, MI, USA. 60 University of New Mexico Health Sciences Center, Albuquerque, NM, USA. 61 Institute for Memory Impairments and Neurological Disorders, University of California, Irvine, CA, USA, ⁶²Department of Neurology, Oregon Health and Science University, Portland, OR, USA. ⁶³Department of Neurology and Parkinson's Disease Research Education and Clinical Care Center (PADRECC), Portland Veterans Affairs Medical Center, Portland, OR, USA. 64Indiana Alzheimer Disease Center, Indiana University School of Medicine, Indianapolis, IN, USA. 65 Keck School of Medicine of the University of Southern California, Los Angeles, CA, USA. 66Byrd Alzheimer's Institute, University of South Florida, Tampa, FL, USA. ⁶⁷Department of Pathology, University of Utah, Salt Lake City, UT, USA.

⁶⁸Department of Pathology, University of Washington, Seattle, WA, USA. 69Boston University School of Medicine, Boston, MA, USA. ⁷⁰Department of Pathology and Laboratory Medicine, Perelman School of Medicine, University of Pennsylvania, Philadelphia, PA, USA ⁷¹School of Biotechnology, Dublin City University, Glasnevin, Dublin, Ireland. 72Functional Genomics Center Zurich, ETH/UZH-Zurich, Zurich, Switzerland. 73Department of Medical Genetics, Cambridge Institute for Medical Research, Cambridge, UK. ⁷⁴UK Dementia Research Institute, Cambridge, UK. 75School of Medicine, Cardiff University, Cardiff, UK. 761st and 3rd Departments of Neurology, Aristotle University of Thessaloniki, Thessaloniki, Greece. 77Greek Association of Alzheimer's Disease and Related Disorders, Thessaloniki, Greece. 78 Maurice Wohl Clinical Neuroscience Institute, Institute of Psychiatry, Psychology and Neuroscience, King's College London, London, UK. ⁷⁹Dementia Research Centre, UCL Institute of Neurology, London, UK. ⁸⁰Sorbonne University, GRC n° 21, Alzheimer Precision Medicine (APM), AP-HP, Pitié-Salpêtrière Hospital, Paris, France. 81Institute of Memory and Alzheimer's Disease (IM2A), Department of Neurology, Pitié-Salpêtrière Hospital, AP-HP, Paris, France. 82 Brain & Spine Institute (ICM), INSERM U 1127, CNRS UMR 7225, Paris, France. ⁸³AXA Research Fund & Sorbonne University Chair, Paris, France. ⁸⁴MRC Centre for Neuropsychiatric Genetics and Genomics, Cardiff University, Cardiff, UK. 85 Institute of Psychological Medicine and Clinical Neurosciences, School of Medicine, Cardiff University, Cardiff, UK, 86Institute of Prion Diseases and MRC Prion Unit, University College London, London, UK. 87Centre for Public Health, Queens University Belfast, Belfast, UK. 88 Human Genetics, School of Life Sciences, University of Nottingham, Nottingham UK. ⁸⁹Department of Genomics, Life & Brain Center, University of Bonn, Bonn, Germany. 90Institute of Human Genetics, School of Medicine, University of Bonn & University Hospital Bonn, Bonn, Germany, ⁹¹Department of Neurodegeneration, UCL Institute of Neurology, London, UK. 92QIMR Berghofer Medical Research Institute, Brisbane, Australia. 93 Institute of Psychiatry Psychology and Neuroscience, Kings College London, UK. 94Institute of Medical Genetics and Pathology, University Hospital Basel, Basel, Switzerland. 95Human Genomics Research Group, Department of Biomedicine, University of Basel, Basel, Switzerland. ⁹⁶Department of Psychiatry and Psychotherapy, Friedrich-Alexander-Universität Erlangen-Nürnberg University Hospital, Erlangen, Germany. 97Department of Psychiatry and Global Brain Health Institute, Trinity College, Dublin, Ireland. 98Division of Psychiatry, Molecular Psychiatry Laboratory, University College London, London, UK. 99 Maurice Wohl Clinical Neuroscience Institute, Department of Basic and Clinical Neuroscience, King's College London, London, UK. 100 King's College Hospital, London, UK. 101 Cardiovascular Health Research Unit, Department of Medicine, University of Washington, Seattle, WA, USA. 102 Fundació ACE, Institut Català de Neurociències Aplicades, Barcelona, Spain and Universitat Internacional de Catalunya, Barcelona, Spain. ¹⁰³Facultat de Medicina i Ciències de la Salut. Universitat Internacional de Catalunya (UIC). Barcelona, Spain. ¹⁰⁴Glenn Biggs Institute for Alzheimer's and Neurodegenerative Diseases, University of Texas Health Sciences Center, San Antonio, Texas, USA. ¹⁰⁵Neurology and Neurogenetics Core, Framingham Heart Study, Framingham, MA, USA. 106School of Medicine, Boston University, Boston, MA, USA. 107School of Public Health, Boston University, Boston, MA, USA. 108 Framingham Heart Study, Framingham, MA, USA. 109 Department of Biostatistics, University of Washington, Seattle, WA, USA. ¹¹⁰Department of Epidemiology, Erasmus Medical Centre, Rotterdam, the Netherlands. ¹Center for Translational & Computational Neuroimmunology, Columbia University Medical Center, New York, NY, USA. ²Neurogenetics Program, Departments of Neurology and Human Genetics, David Geffen School of Medicine, University of California, Los Angeles, Los Angeles, CA, USA. 113 Center For Autism Research and Treatment, Semel Institute, David Geffen School of Medicine, University of California, Los Angeles, Los Angeles, CA, USA. 114 Institute for Precision Health, University of California, Los Angeles, Los Angeles, CA, USA, 115 Department of Psychiatry, Saarland University Hospital, Homburg, Germany. 116 Institute of Social Medicine, Occupational Health and Public Health (ISAP), University of Leipzig, Leipzig, Germany. 117 Institute for Translational Genomics and Population Sciences, Departments of Pediatrics and Medicine, LABioMed at Harbor-UCLA Medical Center, Torrance, CA, USA. 118 Department of Neurology II. Kepler University Clinic, Johannes Kepler University, Linz, Austria. 119 Massachusetts General Hospital. Boston, MA, USA. OWashington University School of Medicine, St. Louis, MO, USA. ¹²¹Communication and Research Unit for Musculoskeletal Disorders (FORMI), Oslo University Hospital, Oslo, Norway. 122 Department of Neurology, Oslo University Hospital, Oslo, Norway. 123 Institute for Molecular Medicine Finland (FIMM), HiLIFE, University of Helsinki, Helsinki, Finland, 124 Estonian Genome Center, Institute of Genomics, University of Tartu, Tartu, Estonia. ¹²⁵||Ilumina Inc., San Diego, CA, USA. ¹²⁶23andMe Inc., Mountain View, CA, USA. ¹²⁷Institute of Public

Health, Charité - Universitätsmedizin Berlin, Berlin, Germany. ¹²⁸Department of Biological Psychology, Vrije Universiteit Amsterdam, Amsterdam, The Netherlands. ¹²⁹Department of Neurology, Leiden University Medical Center, Leiden, The Netherlands. 130 Institute for Stroke and Dementia Research, Klinikum der Universitaet Muenchen, Munich, Germany. 131 Department of Neurology and Epileptology, Hertie Institute for Clinical Brain Research, University of Tuebingen, Tuebingen, Germany. 132 Department of Neuroscience, Karolinska Institutet, Stockholm, Sweden. ¹³³Institute of Human Genetics, University of Ulm, Ulm, Germany. ¹³⁴Department of Radiology and Nuclear Medicine, Erasmus Medical Centre, Rotterdam, the Netherlands. 135 Department of Clinical Chemistry, Fimlab Laboratories and Finnish Cardiovascular Research Center-Tampere, Faculty of Medicine and Life Sciences, University of Tampere, Tampere, Finland. ¹³⁶Department of Ophthalmology, University of Helsinki and Helsinki University Hospital, Helsinki, Finland. 137 Department of Public Health, University of Helsinki, Helsinki, Finland. 138 Brigham and Women's Hospital, Boston, MA. 139 Department of Neurology, University Hospital Essen, Germany. 140 Landspitali National University Hospital, Reykjavik, Iceland. 141 Avera Institute for Human Genetics, Sioux Falls, SD, USA. ¹⁴²Department of Psychiatry, VU University Medical Center, Amsterdam, The Netherlands. ¹⁴³Department of Neurology, Helsinki University Central Hospital, Helsinki, Finland. 144 Institute for Molecular Bioscience, University of Queensland, Brisbane, Australia. ¹⁴⁵Department of Medicine, Harvard Medical School, Boston, MA, USA. 146Boston VA Research Institute, Boston, MA, USA. 147Brigham Women's Hospital Division of Aging, Harvard Medical School, Boston, MA, USA ¹⁴⁸Department of Physiology, Anatomy and Genetics, University of Oxford, Oxford, UK. ¹⁴⁹Max Planck Institute of Psychiatry, Munich, Germany. 150 Munich Cluster for Systems Neurology (SyNergy), Munich, Germany. 151 Institute of Translational Medicine, University of Liverpool, Liverpool, UK, 152 Institute of Clinical Molecular Biology, Kiel University and University Hospital Schleswig-Holstein, Kiel, Germany. ¹⁵³Clinic of Internal Medicine I, University Hospital Schleswig-Holstein, Kiel, Germany. 154National Institute for Health and Welfare, Helsinki, Finland. 155Department of Environmental Health, Harvard T.H. Chan School of Public Health, Boston, MA, USA. 156Kiel Pain and Headache Center Kiel Germany 157Pediatric Neurology Research Group, Vall d'Hebron Research Institute, Autonomous University of Barcelona, Barcelona, Spain. 158Headache Unit, Neurology Department, Hospital Vall d'Hebron, Barcelona, Spain. 159Headache Research Group, VHIR, Autonomous University of Barcelona, Barcelona, Spain. 160 Danish Headache Center, Rigshospitalet Glostrup and University of Copenhagen, Copenhagen, Denmark. ¹⁶¹Institute of Biological Psychiatry, Roskilde, Denmark. ¹⁶²Department of Clinical Sciences, University of Copenhagen, Copenhagen, Denmark. 163Lundbeck Foundation Initiative for Integrative Psychiatric Research, iPSYCH, Aarhus, Denmark. 164 Institute of Human Genetics, University Medical Center Hamburg-Eppendorf, Hamburg, Germany. 165Karolinska Institutet, Stockholm, Sweden. ¹⁶⁶Department of Human Genetics, Leiden University Medical Center, Leiden, The Netherlands. 167 Division of Clinical Neuroscience, Oslo University Hospital and University of Oslo, Oslo, Norway. 168 Netherlands Twin Register, Vrije Universiteit, Amsterdam, the Netherlands. 169 Division of Preventive Medicine, Brigham and Women's Hospital, Boston, MA, USA. 170Statistical and Genomic Epidemiology Laboratory, Institute of Health and Biomedical Innovation, Queensland University of Technology, Brisbane, Queensland, Australia. 171Department of Clinical and Experimental Epilepsy, UCL Institute of Neurology, London, UK. 172Centre for Genomic Sciences, University of Hong Kong, Hong Kong. 173 Epilepsy Research Centre, University of Melbourne, Heidelberg, Australia.
¹⁷⁴Quantinuum Research LLC, San Diego, CA, USA. ¹⁷⁵Cooper Medical School of Rowan University, Camden, NJ, USA. ¹⁷⁶Thomas Jefferson University Hospital, Philadelphia, PA, USA. ¹⁷⁷Children's Hospital of Philadelphia, Philadelphia, PA, USA. 178 Epilepsy Society, Chalfont-St-Peter, Bucks, UK. 179Centre de Recherche du Centre Hospitalier de l'Universite de Montreal and Department of Neurosciences, Université de Montréal, Montréal, Canada, 180 Neurogenetics Group, VIB-CMN, Antwerp, Belgium. 181 University of Antwerp, Antwerp, Belgium. ¹⁸²Department of Neurology, Antwerp University Hospital, Antwerp, Belgium. ¹⁸³Department of Neurology, Hôpital Erasme, Université Libre de Bruxelles, Brussels, Belgium. ¹⁸⁴Division of Neurology, Children's Hospital of Philadelphia, Philadelphia, PA, USA. ¹⁸⁵Perelman School of Medicine at the University of Pennsylvania, Philadelphia, PA, USA. ¹⁸⁶Department of Biomedical Sciences, Cooper Medical School of Rowan University, Camden, NJ, USA. 187 Department of Psychiatry, Center for Neurobiology and Behavior, Perelman School of Medicine at the University of Pennsylvania, Philadelphia, PA, USA. 188 NYU School of Medicine, New York, NY, USA, 189 Amplexa Genetics A/S, Odense, Denmark. 190 Institute of Mental Health, University of Nottingham, Nottingham, UK. 191 Human Genetics, School of Life Sciences,

University of Nottingham, Nottingham UK. 192 Epilepsy Center/ Neurocenter, Kuopio University Hospital, Kuopio, Finland. 193 Institute of Clinical Medicine, School of Medicine, Faculty of Health Sciences, University of Eastern Finland, Kuopio, Finland. ¹⁹⁴Department of Epileptology, University Bonn Medical Center, Bonn, Germany. ¹⁹⁵Institute of Experimental Epileptology and Cognition Research, University Bonn Medical Center, Bonn, Germany. 196 Department of Clinical and Experimental Epilepsy, NIHR University College London Hospitals Biomedical Research Centre, UCL Institute of Neurology, London. 197Department of Genetics, University Medical Center Utrecht, the Netherlands. 198 Epilepsy Foundation in the Netherlands (SEIN), Heemstede, the Netherlands. 199 Departments of Pediatrics and Neurology, Ohio State University, Columbus, OH, USA. ^DNationwide Children's Hospital, Columbus, OH, USA, $^{\rm 201}\!\text{Department}$ of Neurology, University of California, San Francisco, CA, USA. 202 Department of Molecular and Cellular Therapeutics, Royal College of Surgeons in Ireland, Dublin, Ireland. ²⁰³Center for Molecular Medicine, University Medical Center Utrecht, Utrecht, the Netherlands. ²⁰⁴Danish Epilepsy Centre, Filadelfia, Dianalund, Denmark. ²⁰⁵Institute for Regional Health Services, University of Southern Denmark, Odense, Denmark. ²⁰⁶Trinity College Dublin, Dublin, Ireland. ²⁰⁷United Christian Hospital, Hong Kong. ²⁰⁸Hong Kong Sanatorium and Hospital, Hong Kong. 209 Epilepsy Research Centre, University of Melbourne, Austin Health, Heidelberg, Australia. 210 Department of Neurology, University of Cincinnati, Cincinnati, OH, USA, 211UC Gardner Neuroscience Institute, Cincinnati, OH, USA. 212 Department of Neurology, Duke University School of Medicine, Durham, NC, USA, ²¹³Cologne Center for Genomics (CCG), University of Cologne, Cologne, Germany. 214 Department of Neurology, Beth Israel Deaconess Medical Center, Boston, MA, USA. 215 Department of Neurology, Inselspital, Bern University Hospital, University of Bern, Switzerland. ²¹⁶Department of Neurology, University of Munich Hospital, Grosshadern, University of Munich, Germany. 217 Department of Medicine, The University of Melbourne, Austin Health, Melbourne, Victoria, Australia. 218 Department of Paediatrics, Royal Children's Hospital, The University of Melbourne, Melbourne, Victoria, Australia. ²¹⁹Florey Institute of Neuroscience and Mental Health, Melbourne, Victoria, Australia. 220 Institute of Neuropathology, Bonn University Medical School, Bonn, Germany. ²²¹UCL Institute of Neurology, London, UK. ²²²Chalfont Centre for Epilepsy, Bucks, UK. ²²³University Hospital of Wales, Cardiff, UK. ²²⁴Department of Neurology, Thomas Jefferson University, Philadelphia, PA, USA. 225 Pediatric Neurology and Muscular Diseases Unit-Department of Neurosciences, Rehabilitation, Ophthalmology, Genetics, Maternal and Child Health University of Genoa, "G. Gaslini" Institute, Genova, Italy. $^{\rm 226}{\rm Department}$ of Epileptology, University Hospital Bonn, Bonn, Germany. 227 Section of Epileptology, Department of Neurology, University Hospital RWTH Aachen, Aachen, Germany. 228 Institute of Applied Health Research, University of Birmingham, UK. ²²⁹Department of Neurology, Admiraal De Ruyter Hospital, Goes, The Netherlands. ²³⁰Laboratory of Neurogenetics, G. Gaslini Institute, Genova, Italy. ²³¹Institute for Genomic Medicine, Columbia University Medical Center, New York, NY, USA. ²³²University of Liverpool, Liverpool, UK. ²³³Walton Centre NHS Foundation Trust, Liverpool, UK. ²³⁴Department of Neurology and Epileptology, University Hospital Tuebingen, Tuebingen, Germany. ²³⁵Department of Neurology, University of Ulm, Ulm, Germany. ²³⁶CWZ Hospital, Nijmegen, Netherlands. ²³⁷Department of Neurology, Medical University of Vienna, Austria. ²³⁸Hertie-Institute for Clinical Brain Research, University of Tübingen, Tübingen, Germany. ²³⁹German Center for Neurodegenerative Diseases (DZNE), Tübingen, Germany. ²⁴⁰Laboratory of Neurogenetics, National Institute on Aging, National Institutes of Health, Bethesda, MD, USA. 241 INSERM U1220, IRSD, Toulouse, France. ²⁴²Université Paul Sabatier, Toulouse, France. ²⁴³Centre for Genetic Epidemiology, Institute for Clinical Epidemiology and Applied Biometery, University of Tubingen, Germany. 244 Department of Molecular Neuroscience, Institute of Neurology, University College London, London, UK. ²⁴⁵Division of Life Science, Hong Kong University of Science and Technology, Hong Kong Special Administrative Region, China. ²⁴⁶Department of Genetics, Center for Molecular Medicine, University Medical Center Utrecht, Utrecht, The Netherlands. 247Big Data Institute, Li Ka Shing Centre for Health Information and Discovery, University of Oxford, Oxford, UK. ²⁴⁸University of Lincoln, Lincoln, UK. ²⁴⁹Faculty of Health and Medicine, University of Newcastle, Callaghan, Australia. 250 University of Newcastle, Callaghan, Australia. ²⁵¹Hunter Medical Research Institute, Newcastle, Australia. ²⁵²Center for Genomic Medicine, Massachusetts General Hospital, Boston, MA, USA. ²⁵³Division of Neurocritical Care and Emergency Neurology, Massachusetts General Hospital, Boston, MA, USA. ²⁵⁴Department of Cerebrovascular Diseases, Fondazione IRCCS Istituto Neurologico Carlo Besta, Milano, ⁵⁵PhD Program in Neuroscience, University Milano-Bicocca, Monza, Italy. ²⁵⁶Austin Health, Heidelberg, Australia. ²⁵⁷University of Virginia Center for Public Health Genomics, University of Virginia,

Charlottesville, VA, USA. ²⁵⁸Dept of Medicine, University of Maryland School of Medicine, Baltimore, MD, USA. 259 Geriatrics Research and Education Clinical Center, Baltimore Veterans Administration Medical Center, Baltimore, MD, USA. 260 Centre for Prevention of Stroke and Dementia, Nuffield Department of Clinical Neurosciences, University of Oxford, Oxford, UK. 261 Institute of Cardiovascular Research, Royal Holloway University of London, London, UK. ²⁶²Ashford & St Peters NHS Foundation Trust, Surrey, UK. ²⁶³University of Edinburgh, Edinburgh, UK. ²⁶⁴Instituto Nacional de Saúde Doutor Ricardo Jorge, Lisboa, Portugal. ²⁶⁵Biosystems and Integrative Sciences Institute - BioISI, University of Lisboa, Lisboa, Portugal. ²⁶⁶Department of Clinical Neurosciences, University of Cambridge, Cambridge, UK. ²⁶⁷Department of Neurology, Jagiellonian University Medical College, Kraków, Poland. ²⁶⁸The Warren Alpert Medical School of Brown University, Providence, RI, USA. ²⁶⁹Department of Neurology, College of Medicine-Jacksonville, University of Florida, Jacksonville, FL, USA. 270 University of Split School of Medicine, Split, Croatia. 271 University of North Carolina at Chapel Hill, Chapel Hill, NC, USA. 272 cahn School of Medicine at Mount Sinai, New York, NY, USA. 273Wellcome Centre for Human Genetics, Nuffield Department of Medicine, University of Oxford, Oxford, UK. ²⁷⁴Oxford Centre for Diabetes, Endocrinology and Metabolism, Nuffield Department of Medicine, University of Oxford, Oxford, UK. 275 Department of Human Genetics, Wellcome Sanger Institute, Hinxton, Cambridgeshire, UK, 276MRC Social, Genetic and Developmental Psychiatry Centre, King's College London, London, UK. ²⁷⁷Genes and Disease Programme, Centre for Genomic Regulation (CRG), Barcelona, Spain. ²⁷⁸Department of Adult Psychiatry, Poznan University of Medical Sciences, Poland. 279Clinicum, Department of Public Health, University of Helsinki, Finland. ²⁸⁰Department of Adolescent Psychiatry, Helsinki University Central Hospital, Helsinki, Finland, 281 Harvard Medical School/McLean Hospital, Belmont, MA. USA. ²⁸²Norwegian Institute of Public Health, Oslo, Norway. ²⁸³University of Oslo, Oslo, Norway. ²⁸⁴Department of Medicine, Surgery and Dentistry "Scuola Medica Salernitana", University of Salerno, Italy. 285 Eating Disorders Unit, Department of Child and Adolescent Psychiatry, Medical University of Vienna, Vienna, Austria. Center for Integrative Genomics University of Lausanne Lausanne Switzerland. 287 Kartini Clinic, Portland, OR, USA. 288 Department of Psychiatry, University of North Carolina at Chapel Hill, Chapel Hill, NC, USA. ²⁸⁹MRC Integrative Epidemiology Unit and Bristol Medical School, University of Bristol, Bristol, UK. 290 Zorg op Orde BV, Leidschendam, The Netherlands. 291 Division of Psychological & Social Medicine and Developmental Neurosciences, Faculty of Medicine, Technischen Universität Dresden, Dresden, Germany. 292 Department of Child & Adolescent Psychiatry & Psychosomatic Medicine of University Clinics, RWTH Aachen, Aachen, Germany. 293 Altrecht Eating Disorders Rintveld, Altrecht Mental Health Institute, Zeist, The Netherlands. 294 Faculty of Social Sciences, University of Utrecht, Utrecht, the Netherlands. ²⁹⁵Medical Genetics Unit, Department SDB, University of Padova, Padova, Italy. ²⁹⁶UOC Genetica ed Epidemiologica Clinica Az. Ospedaliera, Padova, Italy. 297 Department of Human Genetics, CHU Sart-Tilman, University of Liège, Liège, Belgium. ²⁹⁸Department of Rheumatology, CHU Sart-Tilman, University of Liège, Liège, Belgium. 299 Department of Cancer Epidemiology and Prevention, Cancer Center and M. Sklodowska-Curie Institute of Oncology, Warsaw, Poland. 300 Department of Psychiatry, University of Medical Sciences, Poznan, Poland. ³⁰¹Department of Psychiatry, University of Perugia, Perugia, Italy. 302 Department of Mental and Physical Health and Preventive Medicine, University of Campania "luigi Vanvitelli", Naples, Italy. 303 Eating Disorders Unit, 1st Psychiatric Department, National and Kapodistrian University of Athens, Athens, Greece. 304 Aglaia Kyriakou Childrens Hospital, Athens, Greece. 305 Eating Disorders Unit, Department of Psychiatry, First Faculty of Medicine, Charles University, Prague, Czech Republic. 306General University Hospital, Prague, Czech Republic. 307 Medical University of Vienna, Austria. 308School of Psychology, Flinders University, Adelaide, Australia. ³⁰⁹Division of Medical Genetics, University Hospital Basel, Basel, Switzerland. 310Genomics Research Group, Department of Biomedicine, University of Basel, Basel, Switzerland. 311Vall d'Hebron Research Institute, Barcelona, Spain. 312 Institut de Recerca Sant Joan de Déu, Barcelona, Spain. 313 Institut de Biomedicina de la Universitat de Barcelona (IBUB), Barcelona, Spain. 314Department of Genetics, Microbiology & Statistics, Faculty of Biology, University of Barcelona, Barcelona, Spain. ³¹⁵Centre for Genomic Regulation (CRG), Barcelona, Spain. ³¹⁶Departments of Psychology and Human & Molecular Genetics, College Behavioral and Emotional Health Institute, Virginia Commonwealth University, Richmond, Virginia. 317Broad Institute of MIT and Harvard, Cambridge, USA. 318 NORMENT, Div. of Mental Health and Addiction, University of Oslo, Oslo, Norway. 319Oslo University Hospital, Oslo, Norway. 320 Department of Psychology, University of Oslo, Norway. 321K. G. Jebsen Centre for Research on

Neuropsychiatric Disorders, University of Bergen, Bergen, Norway. ³²²Department of Biological and Medical Psychology, University of Bergen, Bergen, Norway. ³²³NORMENT, K.G. Jebsen Center for Psychosis Research, Department of Clinical Science, University of Bergen, Norway. 324 Department of Medical Genetics, Haukeland University Hospital, Bergen, Norway. 325 Department of Psychiatry, Icahn School of Medicine at Mount Sinai, New York, NY, USA. 326 Seaver Autism Center for Research and Treatment, Icahn School of Medicine at Mount Sinai, New York, NY, USA. 327 Department of Genetics and Genomic Sciences, and Institute for Genomics and Multiscale Biology, Icahn School of Medicine at Mount Sinai, New York, NY, USA. 328 The Mindich Child Health & Development Institute, Icahn School of Medicine at Mount Sinai, New York, NY, USA, ⁹Friedman Brain Institute, Icahn School of Medicine at Mount Sinai New York, NY, USA. 330 McLaughlin Centre and Department of Molecular Genetics, University of Toronto, Toronto, Canada. 331 The Centre for Applied Genomics, Hospital for Sick Children, Toronto, Canada. 332Biopsychosocial Corporation, Vienna, Austria. ³Department of Psychiatry and Psychotherapy, Medical University of Vienna, Vienna, Austria. 334Zentren für Seelische Gesundheit, BBRZ-Med, Vienna, Austria. 335 Institute of Environmental Medicine, Karolinska Institutet, Stockholm, Sweden. 336Rheumatology Unit, Department of Medicine, Karolinska Institutet and Karolinska University Hospital, Solna, Sweden. 337Weill Cornell Medical College, New York, New York, USA, 338School of Medicine, University of North Dakota, Grand Forks, ND, USA. 339 Neuropsychiatric Research Institute, Fargo, ND, USA. 340 Department of Psychiatry & Biobehavioral Sciences, Semel Institute for Neuroscience & Human Behavior, David Geffen School of Medicine, University of California at Los Angeles, Los Angeles, CA, USA. 341BioRealm, Walnut, California, USA. 342Oregon Research Institute, Eugene, OR, USA. 343Department of Psychiatry, University of California San Diego, La Jolla, CA, USA. ¹⁴Centro de Investigación Biomédica en Red de Enfermedades Raras (CIBERER), Instituto de Salud Carlos III, Madrid, Spain. $^{\rm 345}{\rm Department}$ of Psychiatry, Hospital Universitari Vall d'Hebron, Barcelona, Spain. 346Psychiatric Genetics Unit, Group of Psychiatry, Mental Health and Addiction, Vall d'Hebron Research Institute (VHIR), Universitat Autònoma de Barcelona, Barcelona, Spain, 347 Department of Psychiatry and Legal Medicine, Universitat Autònoma de Barcelona, Barcelona, Spain. 348Biomedical Network Research Centre on Mental Health (CIBERSAM), Instituto de Salud Carlos III, Madrid, Spain. ³⁴⁹Universitat Autònoma de Barcelona, Barcelona, Spain. ³⁵⁰Programa Corporatiu "Neurodevelopment Disorders along Life Span", Institut Català de la Salut, Barcelona, Spain. 351 Clinica Galatea y PAIMM, Mental Health Program for Impaired Physicians, Barcelona, Spain. 352 Child and Adolescent Mental Health Unit, Hospital Universitario Mútua de Terrassa, Barcelona, Spain. 353 Fundació Docència i Recerca Mútua Terrassa. 354K.G. Jebsen Centre for Neuropsychiatric Disorders, Department of Biomedicine, University of Bergen, Norway. ⁵Division of Psychiatry, Haukeland University Hospital, Bergen, Norway. 356K.G. Jebsen Centre for Neuropsychiatric Disorders, Department of Clinical Science, University of Bergen, Norway. 357 Institute of Medical Informatics and Statistics, Kiel University, Kiel, Germany. 358Child and Adolescent Psychiatry/Psychotherapy, University Medical Center, Goettingen, Germany. 359 Institute of Psychiatry, Psychology and Neuroscience, King's College London, London, UK. 360 Clinic for Child and Adolescent Psychiatry and Psychotherapy, University of Duisburg-Essen, Essen, Germany. ³⁶¹Child and Adolescent Psychiatry and Psychotherapy, Central Institute of Mental Health, Medical Faculty Mannheim, University of Heidelberg, Mannheim, Germany. 362 Department of Human Genetics, Radboud University Medical Center, Nijmegen, The Netherlands. ³⁶³Department of Psychiatry, Radboud University Medical Center, Nijmegen, The Netherlands. 364 Donders Institute for Brain, Cognition and Behaviour, Radboud University, Nijmegen, The Netherlands. 365 Department of Cognitive Neuroscience, Donders Institute for Brain, Cognition and Behavior, Radboud University Medical Centre, Niimegen, The Netherlands, 366Karakter Child and Adolescent Psychiatry University Center, Nijmegen, The Netherlands. ³⁶⁷Department of Psychiatry & Human Genetics, Donders Institute for Brain, Cognition and Behaviour, Radboud University Medical Center, Nijmegen, The Netherlands. ³⁶⁸Department of Psychiatry, Psychosomatic Medicine and Psychotherapy, University Hospital Frankfurt, Frankfurt am Main, Germany. 369 Laboratory of Psychiatric Neurobiology, Institute of Molecular Medicine, I.M. Sechenov First Moscow State Medical University, Moscow, Russia. 370 Department of Translational Psychiatry, School for Mental Health and Neuroscience (MHeNS), Maastricht University, Maastricht, The Netherlands. ³⁷¹Division of Molecular Psychiatry, Center of Mental Health, University of Wuerzburg, Wuerzburg, Germany. 372Department of Child and Adolescent Psychiatry, Psychosomatics and Psychotherapy, University Hospital Frankfurt, Goethe University, Frankfurt am Main, Germany, ³⁷³Center of Mental Health, Department of Child and Adolescent

Psychiatry, Psychosomatics and Psychotherapy, University Hospital of Wuerzburg, Wuerzburg, Germany. ³⁷⁴School of Psychology, Cardiff University, UK. ³⁷⁵Central Institute of Mental Health, Department of Genetic Epidemiology in Psychiatry, Medical Faculty Mannheim, University of Heidelberg, Mannheim, Germany. 376National Centre for Register-based Research, Aarhus University, Aarhus, Denmark. ³⁷⁷Hospital of Telemark, Kragerø, Norway. ³⁷⁸Department of Biomedicine and Human Genetics. Aarhus University. Aarhus. Denmark. ³⁷⁹Center for Integrative Sequencing (iSEQ), Aarhus University, Aarhus, Denmark. ³⁸⁰Aarhus Genome Center, Aarhus, Denmark. 381Department of Psychology, Emory University, Atlanta, GA, USA. ³⁸²Department of Medical Informatics and Clinical Epidemiology, Oregon Health & Science University, Portland, OR, USA. 383 Department of Psychological and Brain Sciences, University of Iowa, Iowa City, IA, USA. 384 Departamento de Genética, Universidade Federal do Rio Grande do Sul, Porto Alegre, Brazil. 385ADHD Outpatient Clinic, Hospital de Clínicas de Porto Alegre, Porto Alegre, Brazil. 386Neurosciences and Mental Health Program, Research Institute, Hospital for Sick Children, Toronto, Canada. 387 University of Toronto, Toronto, Canada. 388Hospital for Sick Children, Toronto, Canada. ³⁸⁹Department of Psychiatry, University of California, Los Angeles, Los Angeles, CA, USA. ³⁹⁰Semel Institute for Neuroscience & Human Behavior, David Geffen School of Medicine, University of California at Los Angeles, Los Angeles, CA, USA. 391 ADHD Outpatient Clinic, Hospital de Clínicas de Porto Alegre, Porto Alegre, Brazil. ³⁹²Department of Psychiatry, Faculdade de Medicina, Universidade Federal do Rio Grande do Sul, Porto Alegre, Brazil. ³⁹³Department of Psychiatry, University of California, San Francisco, San Francisco, CA, USA. 394 Institute for Human Genetics, University of California, San Francisco, San Francisco, CA, USA. 395Weill Institute for Neurosciences, University of California, San Francisco, San Francisco, CA, USA. 396 Department of Pharmacy and Biotechnology, University of Bologna, Bologna, Italy. ³⁹⁷Department of Psychiatry, University of British Columbia, Vancouver, Canada. ³⁹⁸Institute of Mental Health, University of British Columbia, Vancouver, Canada. 399 Stella Maris Clinical Research Institute for Child and Adolescent Neuropsychiatry, Pisa, Italy. 400 Sorbonne Université, INSERM, CNRS, Neuroscience Paris Seine, Institut de Biologie Paris Seine, Paris, France. 401NIHR Biomedical Research Centre in Mental Health Maudsley Hospital, London, UK. 402 Department of Human Genetics, David Geffen School of Medicine, University of California at Los Angeles, Los Angeles, CA, USA. 403LifeOmic, Indianapolis, IN, USA. 404Department of Psychiatry and Behavioral Sciences, Duke University, Durham, NC, USA. ⁴⁰⁵University Clinic of Pediatrics, Faculty of Medicine, University of Coimbra, Coimbra, Portugal. 406Child Developmental Center, Hospital Pediátrico, Centro Hospitalar e Universitário de Coimbra, Coimbra, Portugal. 407 Mindich Child Health and Development Institute, Icahn School of Medicine at Mount Sinai, New York, NY, USA. 408 Dept of Clinical Genetics, Our Lady's Children's Hospital, Crumlin, Dublin, Ireland. 409School of Medicine and Medical Science, University College Dublin, Dublin, Ireland. 410 Division of Molecular Genome Analysis and Division of Cancer Genome Research, German Cancer Research Center (DKFZ), Heidelberg, Germany. 411Inserm U955, Psychiatrie Translationnelle, Créteil, France. 412 Faculté de Médecine, Université Paris Est, Créteil, France. 413 Fondation FondaMental, Créteil, France. ⁴¹⁴Children's Hospital Los Angeles, Los Angeles, CA, USA. ⁴¹⁵Yale Center for Genome Analysis, Yale University, New Haven, CT, USA. ⁴¹⁶Department of Genetics, Yale University School of Medicine, New Haven, CT, USA. 417 Division of Child and Adolescent Psychiatry, Department of Psychiatry and Human Behavior, Brown University, Providence, RI, USA. 418 Institute of Neuroscience, Newcastle University, Newcastle, UK. 419 Newcastle Upon Tyne Hospitals NHS Foundation Trust, Newcastle, UK. 420 Northumberland, Tyne & Wear NHS Foundation Trust, Northumberland, UK. ⁴²¹Genomics Medicine Ireland, Dublin, Ireland. ⁴²²Department of Medical Epidemiology and Biostatistics, Karolinska Institutet, Stockholm, Sweden. 423 Department of Psychiatry, Hospital for Sick Children and University of Toronto, Toronto, Canada, 424 Program in Genetics and Genome Biology, Hospital for Sick Children, Toronto, Canada. 425 Department of Psychiatry, Carver College of Medicine, University of Iowa, Iowa City, IA, USA. 426 Division of Medical Genetics, Department of Medicine, University of Washington, Seattle, WA, USA. 427 Department of Psychiatry, University of Illinois at Chicago, Chicago, IL, USA. 428 Tufts University School of Medicine, Portland, ME, USA. 429 Center for Psychiatric Research, Maine Medical Center Research Institute. Portland, ME, USA. ⁴³⁰Department of Psychiatry, Tufts University School of Medicine, Boston, MA, USA. ⁴³¹Child and Adolescent Psychiatry Department, Robert Debre Hospital, APHP, Paris, France. ⁴³²Human Genetics and Cognitive Functions, Institut Pasteur, Paris, France. 433 Centre d'Etudes et de Recherches en Psychopathologie et Psychologie de la Santé (CERPPS), Université Toulouse Jean Jaurès, Toulouse, France. ⁴³⁴CERESA, Toulouse, France. ⁴³⁵Institut Universitaire de France, Paris, France. 436 Academic Centre on Rare

Diseases University College Dublin (ACoRD/UCD), Dublin, Ireland. ⁴³⁷McKusick-Nathans Institute of Genetic Medicine, Johns Hopkins University School of Medicine, Baltimore, MD, USA. ⁴³⁸Institute of Psychiatric Phenomics and Genomics (IPPG), University Hospital, LMU Munich, Munich, Germany. 439Department of Psychiatry and Psychotherapy, University Medical Center Göttingen, Göttingen, Germany. 440 Department of Psychiatry and Behavioral Sciences, Johns Hopkins University, Baltimore, MD, USA. 441Human Genetics Branch, National Institute of Mental Health, National Institutes of Health, US Department of Health and Human Services, Bethesda, MD, USA. 442 Molecular and Behavioral Neuroscience Institute, University of Michigan, Ann Arbor, MI, USA. 443 Department of Psychiatry, University of Michigan, Ann Arbor, MI, USA. 444SRH University Heidelberg, Academy for Psychotherapy, Heidelberg, Germany. 445 Division of Neuroscience, School of Medicine, University of Dundee, Dundee, UK. ¹⁴⁶Advanced Interventions Service, NHS Tayside, Dundee, UK. ⁴⁴⁷NORMENT, K.G. Jebsen Centre for Psychosis Research, Institute of Clinical Medicine, University of Oslo, Oslo, Norway. 448 Division of Mental Health and Addiction, Oslo University Hospital, Oslo, Norway, ⁴⁴⁹Cognitive Genetics and Cognitive Therapy Group, Neuroimaging, Cognition and Genomics (NICOG) Centre, School of Psychology and Discipline of Biochemistry, National University of Ireland Galway, Galway, Ireland. 450 Division of Psychiatry, University of Edinburgh, Edinburgh, UK. 451Department of Molecular Medicine and Surgery, Karolinska Institutet, Stockholm, Sweden, 452Center for Molecular Medicine, Karolinska University Hospital, Stockholm, Sweden. ⁴⁵³Université Paris Est, Faculté de Médecine, Créteil, France. $^{\rm 454}{\rm Neuroscience}$ Research Australia, Sydney, Australia. $^{\rm 455}{\rm School}$ of Medical Sciences, University of New South Wales, Sydney, Australia. ⁴⁵⁶Unidad de Salud Mental, Hospital Regional Universitario de Malaga, Malaga, Spain. 457 Instituto de Investigación Biomédica de Málaga (IBIMA), Malaga, Spain. ⁴⁵⁸Department of Biomedicine, University of Basel, Basel, Switzerland. 459Institute of Medical Genetics and Pathology, University Hospital Basel, Basel, Switzerland. 460 Institute of Neuroscience and Medicine (INM-1), Research Centre Jülich, Jülich, Germany. ⁴⁶¹Institute of Human Genetics, University of Bonn, Bonn, Germany. ⁴⁶²Department of Psychiatry and Psychotherapy, University Hospital Carl Gustav Carus, Technische Universität Dresden, Dresden, Germany. 463School of Psychiatry, University of New South Wales, Sydney, Australia. ⁴⁶⁴Black Dog Institute, Sydney, Australia. ⁴⁶⁵University of Chicago, Chicago, IL, USA. ⁴⁶⁶Washington University, St. Louis, MO, USA. 467 Department of Mental Health, Johns Hopkins Bloomberg School of Public Health, Baltimore, MD, USA. ⁴⁶⁸Department of Psychiatry, Dalhousie University, Halifax, Canada. ⁴⁶⁹National Institute of Mental Health, Klecany, Czech Republic. ⁴⁷⁰Montreal Neurological Institute, McGill University, Montréal, Canada. 471Department of Neurology and Neurosurgery, McGill University, Montréal, Canada. ⁴⁷²Department of Psychiatry, McGill University, Montréal, Canada. ⁴⁷³University College London, London, UK. 474Center for Neurobehavioral Genetics, Semel Institute for Neuroscience & Human Behavior, University of California at Los Angeles, Los Angeles, CA, USA. ⁴⁷⁵UMC Utrecht, Utrecht, The Netherlands. ⁴⁷⁶SUNY Downstate Medical Center, Brooklyn, NY, USA. ⁴⁷⁷Hospital for Psychiatry and Psychotherapy, Cologne, Germany. ⁴⁷⁸Laboratory of Psychiatric Genetics, Department of Psychiatry, Poznan University of Medical Sciences, Poznan, Poland. 479 Douglas Mental Health University Institute, McGill University, Montreal, Canada. ⁴⁸⁰Department of Translational Research in Psychiatry, Max-Planck Institute of Psychiatry, Munich, Germany. 481 National Centre for Mental Health, MRC Centre for Neuropsychiatric Genetics and Genomics, Cardiff University, Cardiff, UK. 482 Department Complex Trait Genetics, Center for Neurogenomics and Cognitive Research, VU University, Amsterdam, The Netherlands. ⁴⁸³Department Clinical Genetics, VU University Medical Center, Amsterdam Neuroscience, Amsterdam, The Netherlands. ⁴⁸⁴Department of Neurology, Klinikum rechts der Isar, Technical University of Munich, Munich, Germany. ⁵Institute of Human Genetics, University of Bonn, Bonn, Germany. ⁴⁸⁶Department of Psychiatry (UPK), University of Basel, Basel, Switzerland. ⁴⁸⁷Discipline of Psychiatry, University of Adelaide, Adelaide, Australia. 488Queensland Brain Institute, University of Queensland, Brisbane, Australia. 489 Bela Menso Brain and Behaviour Centre, James Cook University, Varsity Lakes, Australia. 490 Bond University, Faculty of Society and Design, Robina, Australia. 491 Division of Psychiatry, Centre for Clinical Brain Sciences, University of Edinburgh, Edinburgh, UK, 492Centre for Genomic and Experimental Medicine, University of Edinburgh, Edinburgh, UK. 493 Interfaculty Institute for Genetics and Functional Genomics, University Medicine Greifswald, Greifswald, Germany. 494Department of Biochemistry and Molecular Biology II, Institute of Neurosciences, Center for Biomedical Research, University of Granada, Granada, Spain. 495Bioinformatics Research Centre, Aarhus University, Aarhus, Denmark. 496Child Health Research Centre, University of Queensland, Brisbane, Australia,

Queensland Health and Hospital Service, Brisbane, Australia. 498 Brain and Mind Centre, University of Sydney, Sydney, Australia. $^{\rm 499}\mathrm{School}$ of Psychology and Counselling, Faculty of Health, Institute of Health and Biomedical Innovation, Queensland University of Technology, Queensland, Australia. 500 University of Queensland, Brisbane, Australia. 501Department of Psychiatry, Harvard Medical School, Boston, MA, USA. 502 Amsterdam Public Health Research Institute, VU Medical Center, Amsterdam, the Netherlands. 503Department of Research and Innovation, GGZ Ingeest, Specialized Mental Health Care, Amsterdam, the Netherlands. $^{504} \rm Janssen$ Research & Development LLC, Titusville, NJ, USA. 505Institute of Clinical Chemistry and Laboratory Medicine, University Medicine Greifswald, Greifswald, Germany. 506German Centre for Cardiovascular Research (DZHK e.V.), Partner Site Greifswald, Greifswald, Germany. 507Research School of Behavioural and Cognitive Neurosciences, Department of Psychiatry, University Medical Center Groningen, University of Groningen, Groningen, the Netherlands. 508 Department of Psychiatry GGZ INGEEST, Amsterdam, the Netherlands. 509 Department of Cell Biology, SUNY Downstate Medical Center, Brooklyn, NY, USA. 510 Mathison Centre for Mental Health Research & Education, Hotchkiss Brain Institute, Cumming School of Medicine, University of Calgary, Calgary, Canada. 511Departments of Psychiatry and Medical Genetics, Cumming School of Medicine, University of Calgary, Calgary, Canada. 512Krembil Research Institute, University Health Network, Toronto, Canada, 513Grupo de Genética Molecular. Instituto de Biología, Facultad de Ciencias Exactas y Naturales, Universidad de Antioquia, Medellín, Colombia. ⁵¹⁴ Johns Hopkins University School of Medicine, Baltimore, MD, USA. 515Department of Psychiatry, Sao Paulo Medical School, University of Sao Paulo, Sao Paulo, Brazil. 516 Depto. Farmacogenética, Instituto Nacional de Psiguiatria Ramon de la Fuente Muñiz, Mexico City, Mexico. ⁵¹⁷University of Groningen, Groningen, the Netherlands. ⁵¹⁸Department of Psychiatry, University of Groningen and University Medical Center, Groningen, the Netherlands. $^{519} \text{Department}$ of Specialized Trainings, GGZ Drenthe Mental Health Care Services, Assen, the Netherlands. ⁵²⁰Ospedale San Raffaele, Milano, Italy. ⁵²¹Bio4Dreams Srl, Milan, Italy. ⁵²²University of California, San Francisco, CA, USA. ⁵²³Yale University School of Medicine, New Haven, CT, USA, 524 Department of Psychiatry, Academic Medical Center, University of Amsterdam, Amsterdam, the Netherlands. ⁵²⁵Netherlands Institute for Neuroscience, Royal Netherlands Academy of Arts and Sciences, Amsterdam, the Netherlands. 526Department of Child and Adolescent Psychiatry, University Medical Center Groningen, University of Groningen, Groningen, The Netherlands. 527Centre National Maladie 'Syndrome Rare Gilles de la Tourette', Groupe Hospitalier Pitié-Salpêtrière, Paris, France. ⁵²⁸Assistance Publique-Hôpitaux de Paris, Départment de Neurologie, Groupe Hospitalier Pitié-Salpêtrière, Paris, France. 529 Sorbonne Universités, UPMC Université Paris 06, UMR S 1127, CNRS UMR 7225, ICM, Paris, France. 530 Bioinformatics Interdepartmental Program, University of California, Los Angeles, Los Angeles, CA, USA. ⁵³¹De Bascule, Amsterdam, The Netherlands. ³²Department of Child and Adolescent Psychiatry, Academic Medical Center, University of Amsterdam, Amsterdam, the Netherlands. 533Carver College of Medicine, University of Iowa, Iowa City, IA, USA ⁵³⁴MRC Unit on Risk & Resilience in Mental Disorders, Department of Psychiatry, University of Cape Town, Cape Town, South Africa. Cold Spring Harbor Laboratory, Cold Spring Harbor, NY, USA. $^{\rm 536}{\rm Department}$ of Psychiatry and Human Behavior, University of California, Irvine, Irvine, CA, USA. 537Department of Neurology, University of Florida, Gainesville, FL, USA. 538 Sección de Neuropediatría, Instituto de Biomedicina de Sevilla, Hospital Universitario Virgen del Rocío/CSIC/Universidad de Sevilla, Seville, Spain. 539 Yulius Academy, Yulius Mental Health Organization, Barendrecht, The Netherlands. ⁵⁴⁰Department of Psychology, University of Denver, Denver, CO, USA. ⁵⁴¹Faculdade de Medicina FMUSP, Universidade de São Paulo, São Paulo, Brazil. 542 Unidad de Trastornos del Movimiento, Servicio de Neurología y Neurofisiología Clínica, Instituto de Biomedicina de Sevilla, Hospital Universitario Virgen del Rocío/CSIC/Universidad de Sevilla, Seville, Spain. ⁵⁴³Centro de Investigación Biomédica en Red sobre Enfermedades Neurodegenerativas (CIBERNED), Madrid, Spain. 544 National Institute of Genomic Medicine (INMEGEN), Ciudad de México, Mexico. ⁵⁴⁵Clinical Research, Grupo Médico Carracci, Mexico City, Mexico. ⁵⁴⁶Departments of Neurology and Neurosurgery, University of Florida, Gainesville, FL, USA, 547 Fixel Center for Neurological Diseases. University of Florida, Gainesville, FL, USA. 548 McKnight Brain Institute, University of Florida, Gainesville, FL, USA. 549 Department of Psychiatry, Yale School of Medicine, New Haven, CT, USA. 550 Department of Biological Sciences, Purdue University, West Lafayette, Indiana, USA. 551 Division of Adolescent and Child Psychiatry, Department of Psychiatry, Lausanne University Hospital, Lausanne, Switzerland. ⁵⁵²Child and Adolescent Mental Health Centre, Mental Health Services Capital Region Copenhagen, University of

⁴⁹⁷Child and Youth Mental Health Service, Children's Health

Copenhagen, Copenhagen, Denmark. 553 Moscow Institute of Physics and Technology, Dolgoprudny, Institusky 9, Moscow, Russia. 554Department of Psychiatry, David Geffen School of Medicine, University of California at Los Angeles, Los Angeles, CA, USA. ⁵⁵⁵Frederick W. Thompson Anxiety Disorders Centre, Sunnybrook Health Sciences Centre, Toronto, Canada. 556 Department of Psychiatry, University of Toronto, Toronto, Canada. 557 Division of Neuropsychiatry, University College London, London, UK. ⁵⁵⁸Department of Child and Adolescent Psychiatry, Faculty of Medicine, Technischen Universität Dresden, Dresden, Germany. ⁵⁵⁹Child and Adolescent Psychiatry Unit (UPIA), Department of Psychiatry, Federal University of São Paulo, Brazil. 560Yale Child Study Center, Yale University School of Medicine, New Haven, CT, USA. 561 University Health Network, University of Toronto, Toronto, Canada. 562 Youthdale Treatment Centers, Toronto, Canada. 563 Groote Schuur Hospital, Cape Town, South Africa. ⁵⁶⁴Department of Molecular Biology and Genetics, Democritus University of Thrace, Alexandroupolis, Greece. 565Laboratory of Pharmaceutical Biotechnology, Ghent University, Ghent, Belgium. 566Pfizer, Inc., New York, NY, USA. 567 Department of Child Psychiatry, Medical University of Warsaw, Warsaw, Poland. 568 Sorbonne Université, Faculty of Médecine, Paris, France. 569 Reference center for Gilles de la Tourette syndrome, Pitie-Salpetriere Hospital, Paris, France. ⁵⁷⁰Department of Physiology, Saint Antoine Hospital, Paris, France. ⁵⁷¹Butler Hospital, Providence, RI, USA, ⁵⁷²Alpert Medical School of Brown University. Providence, RI, USA. ⁵⁷³Department of Psychiatry and Psychotherapy, University Medicine Greifswald, Greifswald, Germany. 574Institute of Human Genetics, University Hospital Essen, University Duisburg-Essen, Essen, Germany. 575 INSERM, U 1127, CNRS UMR 7225, Sorbonne Universités, UPMC Univ Paris 06 UMR S 1127, Paris, France. 576 GBMC, CNRS UMR 7104/INSERM U964/Université de Strasbourg, Illkirch, France. ⁵⁷⁷Vanderbilt University Medical Center, Nashville, TN, USA. ⁵⁷⁸Escuela de Ciencias de la Salud, Universidad Pontificia Bolivariana, Medellín, Colombia. ⁵⁷⁹Laboratorio de Genética Molecular, SIU, Universidad de Antioquia, Medellín, Colombia. 580 School of Nursing, Louisiana State University Health Sciences Center, New Orleans, LA, USA. 581Brain Center Rudolf Magnus, University Medical Center Utrecht, Utrecht, The Netherlands, 582School of Biomedical Sciences and Pharmacy, The University of Newcastle, Callaghan, Australia. 583 Priority Research Centre for Brain and Mental Health Research, Hunter Medical Research Institute, Newcastle, Australia. ⁵⁸⁴Schizophrenia Research Institute, Sydney, Australia. ⁵⁸⁵Institute of Mental Health, Singapore, Singapore. ⁵⁸⁶Assistance Publique Hopitaux de Paris, GH Pitié-Salpêtrière, Paris, France. 587 Sorbonne Université, CNRS UMR 7222 Institut des Systèmes Intelligents et Robotiques, Paris, France. ⁵⁸⁸Departments of Medicine and Psychiatry, School of Medicine University of Cantabria-IDIVAL, University Hospital Marqués de Valdecilla, Santander, Spain. ⁵⁸⁹Minerva Neurosciences Inc., Waltham, MA, USA. ⁵⁹⁰Sackler School of Medicine, Tel Aviv University, Tel Aviv, Israel. 591VA Boston Healthcare System, Boston, MA, USA. 592APC Microbiome Ireland,

University College Cork, Cork, Ireland. ⁵⁹³Department of Psychiatry, University College Cork, Cork, Ireland. ⁵⁹⁴Neuroimaging, Cognition and Genomics (NICOG) Centre, School of Psychology, National University of Ireland Galway, Galway, Ireland. 595Center for Psychiatric Genetics, NorthShore University HealthSystem Research Institute, Evanston, IL, USA. 596 Department of Psychiatry and Behavioral Neuroscience, University of Chicago, Chicago, IL, USA. 597 Arkin, Amsterdam, the Netherlands. ⁵⁹⁸Department for Congenital Disorders, Statens Serum Institut, Copenhagen, Denmark. ⁵⁹⁹Department of Medical Genetics, Medical University, Sofia, Bulgaria. ⁶⁰⁰Department of Molecular Bases of Human Genetics, Institute of Molecular Genetics, Russian Academy of Sciences, Moscow, Russia. 601Latvian Biomedical Research and Study Centre, Riga, Latvia. ⁶⁰²Vilnius University, Vilnius, Lithuania. ³Institute of Mental Health, Lee Kong Chian School of Medicine, Nanyang Technological University, Singapore, Singapore. ⁶⁰⁴Department of Human Genetics, Institute of Molecular Genetics, Russian Academy of Sciences, Moscow, Russia. 605Hunter New England Local Health District, Newcastle, Australia. 606Department of Psychiatry, University of Helsinki, Helsinki, Finland. 607Department of Psychiatry, Psychosomatics and Psychotherapy, Center of Mental Health, University Hospital Wuerzburg, Wuerzburg, Germany. ⁶⁰⁸Department of Biomedicine, Aarhus University, Aarhus, Denmark. ⁶⁰⁹Department of Clinical Neuroscience, Centre for Psychiatry Research, Karolinska Institutet, Stockholm, Sweden. 610 Centre for Neuroimaging and Cognitive Genomics (NICOG), National University of Ireland, Galway, Galway, Ireland. 611NCBES Galway Neuroscience Centre, National University of Ireland, Galway, Galway, Ireland. ⁶¹²Department of Psychiatry, Royal College of Surgeons in Ireland, Dublin, Ireland. 613Philipps-Universität Marburg and Marburg University Hospital UKGM, Marburg, Germany. 614 Department of Psychiatry and Psychotherapy, Jena University Hospital, Jena, Germany, 615 Maastricht University Medical Centre, Maastricht, the Netherlands. ⁶¹⁶Department of Psychosis Studies, Institute of Psychiatry, King's College London, London, UK. 617 Melbourne Neuropsychiatry Centre, Department of Psychiatry, University of Melbourne & Melbourne Health, Victoria, Australia. 618 Centre for Neural Engineering, Department of Electrical and Electronic Engineering, University of Melbourne, Victoria, Australia. 619Oxford Health NHS Foundation Trust, Oxford, UK. 620 Department of Psychiatry, University of Oxford, Oxford, UK. 621 Department of Psychiatry and Behavioral Sciences, NorthShore University HealthSystem Research Institute, Evanston, IL, USA. 622Faculty of Science, Medicine and Health, University of Wollongong, Wollongong, Australia. 623 Yong Loo Lin School of Medicine, National University of Singapore, Singapore. 624Lee Kong Chian School of Medicine, Nanyang Technological University, Singapore, Singapore. $^{625}\!School$ of Biomedical Sciences, Chinese University of Hong Kong, Shatin, Hong Kong. 626KIZ-CUHK Joint Laboratory of Bioresources and Molecular Research of Common Diseases, Kunming Institute of Zoology, Chinese Academy of Sciences, Kunming, China. ⁶²⁷Chinese University of Hong Kong, Hong Kong. ⁶²⁸Sheba Medical Center,

Ramat Gan, Israel. 629 Departments of Psychiatry and Genetics, Washington University School of Medicine, St. Louis, MO, USA. ⁶³⁰UCL Genetics Institute, University College London, London, UK. $^{\rm 631}\!\text{Centre}$ for Psychiatry, Barts and the London School of Medicine and Dentistry, London, UK. 632 School of Medicine & Public Health, University of Newcastle, Callaghan, Australia. 633Priority Research Centre for Health Behaviour, University of Newcastle, Callaghan, Australia, 634Research Unit, Sørlandet Hospital, Kristiansand, Norway. 635 Department of Statistics and Applied Probability, University of California, Santa Barbara, CA, USA. 636Computational Research Division, Lawrence Berkeley National Laboratory, University of California at Berkeley, Berkeley, CA, USA. ⁶³⁷NSW Health Pathology, Newcastle, Australia. 638 Virginia Institute for Psychiatric and Behavioral Genetics, Department of Psychiatry, Virginia Commonwealth University, Richmond, VA, USA. ⁶³⁹Institute of Psychiatry, Psychology & Neuroscience, Social Genetics & Developmental Psychiatry Center, MRC, Kings College London, London, UK. 640 NIHR Maudsley Biomedical Research Centre, South London & Maudsley NHS Trust & King's College London, London, UK. ⁶⁴¹Departments of Psychiatry and Nutrition, University of North Carolina at Chapel Hill, Chapel Hill, NC, USA. 642Departments of Psychiatry and of Neuroscience and Physiology, SUNY Upstate Medical University, Syracuse, NY, USA. ⁶⁴³Department of Psychiatry, Virginia Commonwealth University, Richmond, VA, USA. ⁶⁴⁴Division Biomedical Genetics, University Medical Center Utrecht. Utrecht, the Netherlands. 645Department of Psychiatry and UF Genetics Institute, University of Florida, Gainesville, FL, USA. 646Division of Cognitive and Behavioral Neurology, Brigham and Women's Hospital, Boston, MA, USA. 647Department of Neurology, Yale School of Medicine, New Haven, CT, USA. 648Department of Genetics and Psychiatry, University of North Carolina School of Medicine, Chapel Hill, North Carolina, USA, 649 Neuropsychiatric Genetics Research Group, Department of Psychiatry, Trinity College Dublin, Dublin, Ireland,

*Corresponding author. Email: verneri.anttila@gmail.com (V.A.); acorvin@tcd.ie (A.C.); bneale@broadinstitute.org (B.M.N.) †These authors contributed equally to this work.

SUPPLEMENTARY MATERIALS

www.sciencemag.org/content/360/6395/eaap8757/suppl/DC1 Materials and Methods Supplementary Text Consortium Memberships Figs. S1 to S10 Tables S1 to 13 References (68-108)

15 April 2016; resubmitted 7 February 2017 Accepted 24 April 2018 10.1126/science.aap8757

Use of this article is subject to the Terms of Service

Use of this article is subject to the Terms of Service